Value Partners Multi-Asset Fund

NAV per unit: Class A Acc USD: USD9.70

Fund size : USD56.1 million



May 2020

- Value Partners Multi-Asset Fund (The "Fund") aims to achieve capital growth by investing across a range of asset classes and currencies globally including equities, debt securities, commodities, collective investment schemes, listed exchange traded funds ("ETFs"), real estate investment trusts ("REITs") and money market instruments which are primarily linked to the global trend of economies.
- The Fund adopts a dynamic asset allocation strategy which may be periodically rebalanced and therefore the Fund may incur greater transaction costs than a fund with static allocation strategy.
- The Fund may invest in small and mid-capitalization companies and emerging markets and therefore subject to higher volatility and lower liquidity in general.
- The Fund may invest in debt securities which may be unrated or below investment grade and financial derivative instruments. The Fund is therefore exposed to additional risks, including volatility risk, valuation risk, leverage risk, liquidity risk, correlation risk, counterparty/credit risk, legal risk, over-the-counter transaction risk and settlement risk, and may expose the Fund to significant losses.
- The Fund may invest in contingent convertible bonds which are risky and highly complex instruments. These instruments may be subject to conversion risk e.g. compulsory conversion by the issuer upon uncontrollable triggering events and hence the Fund may experience losses.
- In respect of the distribution units for the Fund, the Manager currently intends to make monthly dividend distribution. However, the distribution rate is not guaranteed. Distribution yield is not indicative of the return of the Fund. Distribution may be paid from capital of the Fund. Investors should note that where the payment of distributions are paid out of capital, this represents and amounts to a return or withdrawal of part of the amount you originally invested or capital gains attributable to that and may result in an immediate decrease in the value of units.
- You should not make investment decision on the basis of this material alone. Please read the explanatory memorandum for details and risk factors.

Investment objective

The Fund aims to achieve capital growth by investing in global markets which are primarily linked to the global trend of economies. Currently it primarily invests in Asian markets, with a particular focus on China equities, fixed income securities (investment-grade and high-yield) and other alternative income sources to capture opportunities across different market cycles.

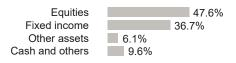
Performance since launch 1




Performance update 1

	The Fund (Class A Acc USD)
Year-to-date	-12.4%
One month	-0.3%
One year	-8.5%
Three years	-7.0%
Five years	N/A
Total return since launch	-3.0%
Annualized return since launch ^	-0.7%

By asset class ²



Equities – by country/region ²



Fixed income - by region ²

Greater China		30.9%
Emerging Markets ex Greater China	5.8%	

Top holdings - equities

Holdings	Industry 3	Country/Region	%
Meituan Dianping	Consumer discretionary	China	4.0
Alibaba Group Holding Ltd	Consumer discretionary	China	3.5
Anhui Conch Cement Co Ltd	Materials	China	1.9
Innovent Biologics Inc	Health care	China	1.8
Zoomlion Heavy Industry Science and Technology Co Ltd	Industrials	China	1.8

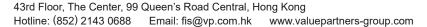
Top holdings - fixed income

Holdings	Sector ³	Country/Region	%
Tencent Holdings Ltd 3.24% 06/03/2050	Media & entertainment	China	1.1
Blue Bright Ltd 2.5% 06/04/2025	Diversified financials	China	1.0
Scentre Group Trust 1/2 3.625% 01/28/2026	Insurance	Australia	1.0
BOC Aviation Ltd 3.25% 04/29/2025	Capital goods	China/Hong Kong	0.6
Korea Development Bank 1.25% 06/03/2025	Banks	Korea	0.6

The Fund - Class A Acc USD: Monthly performance from 13 Oct 2015 to 29 May 2020

Year	Jan	Feb	Mar	Apr	May	Jun	Jul	Aug	Sep	Oct	Nov	Dec	Annual
2015	N/A	N/A	N/A	N/A	N/A	N/A	N/A	N/A	N/A	-0.4%	-1.5%	+0.1%	-1.8%
2016	-3.5%	-0.8%	+1.8%	+0.3%	-1.1%	+2.6%	+2.4%	+1.0%	+0.5%	-0.8%	-2.3%	-0.4%	-0.5%
2017	+2.7%	+1.6%	+0.5%	+1.0%	+0.9%	+0.5%	+2.2%	+0.8%	+0.2%	+2.9%	+0.6%	+1.2%	+16.0%
2018	+4.9%	-3.1%	-1.5%	-1.0%	-0.2%	-2.0%	+0.4%	-1.9%	-0.9%	-4.9%	+1.5%	-2.1%	-10.7%
2019	+3.9%	+1.9%	+1.6%	+0.6%	-3.2%	+2.5%	-0.2%	-2.5%	+0.3%	+1.6%	-0.4%	+3.1%	+9.4%
2020 (YTD)	-2.6%	-0.5%	-12.8%	+4.0%	-0.3%								-12.4%

[^] Annualized return is calculated from inception based on published NAV.



NAVs & codes

Classes 4	NAV	ISIN	Bloomberg
Class A Acc USD	9.70	HK0000269149	VPMAAUS HK
Class A Acc HKD	9.56	HK0000269156	VPMAHKD HK
Class A USD MDis	7.61	HK0000408119	VPMAUMD HK
Class A HKD MDis	7.51	HK0000408127	VPMAHMD HK
Class A AUD (Hedged) MDis	7.40	HK0000408135	VPMAAHM HK

Portfolio characteristics

As at 29 May 2020	2020
Portfolio yield ⁵	4.9%
	The Fund (Class A Acc USD)
Annualized volatility (3 years) 6	10.7%

Dividend information - Class MDis 7

Classes ⁴	Dividend amount / unit	Annualized yield 8	Ex-dividend date
Class A USD MDis	0.0381	6.0%	29-5-2020
Class A HKD MDis	0.0376	6.0%	29-5-2020
Class A AUD (Hedged) MDis	0.0370	6.0%	29-5-2020

Fund facts

Manager: Value Partners Hong Kong Limited USD

Base currency:

HSBC Institutional Trust Services (Asia) Limited Trustee: Custodian: HSBC Institutional Trust Services (Asia) Limited Class A Acc USD - 13 Oct 2015 Launch date:

Class A Acc HKD - 18 Aug 2016 Class A USD MDis - 19 Jun 2018 Class A HKD MDis - 19 Jun 2018

Class A AUD (Hedged) MDis - 19 Jun 2018

Fee structure

	Class A
Minimum subscription	USD10,000 or equivalent
Minimum subsequent subscription	USD5,000 or equivalent
Subscription fee	Up to 5%
Management fee	1.75% p.a.
Dealing day	Daily

Senior investment staff

Co-Chairmen & Co-Chief Investment Officers:

Cheah Cheng Hye, Louis So

Deputy Chief Investment Officer: Renee Hung Senior Investment Director: Norman Ho, CFA

Investment Directors: Chung Man Wing; Michelle Yu, CFA; Yu Xiao Bo Senior Fund Managers: Anthony Chan, CFA; Kelly Chung, CFA; Doris Ho; Glenda Hsia; Amy Lee, CFA, CAIA; Luo Jing, CFA; Frank Tsui; Yu Chen Jun

Key corporate awards



Asia ex-Japan Equity House: Best-in-Class ⁹ Greater China Equity House: Outstanding Achiever ⁹ ~ Benchmark Fund of the Year Awards 2018, Hong Kong

Offshore China Equity (10-year) 10

Insight & Mandate, Professional Investment Awards 2018

Scan QR code for fund documents¹¹:



Source: HSBC Institutional Trust Services (Asia) Limited and Bloomberg, data as at the last valuation date of the month as stated above, unless stated otherwise. Performance is calculated on NAV to NAV in base currency with dividend reinvested and net of fees. All indices are for reference only. Our portfolio disclosure policy can be obtained from the Investment Manager upon request to email fis@vp.com.hk.

request to email fis@vp.cm.hk.

1. Effective 19 Jun 2018, the Fund has been changed from a fund of funds investing in multi-assets to a multi-asset fund and therefore the investment objective and policies have also been changed. Performance prior to 19 Jun 2018 was achieved under circumstances that no longer apply. Please refer to the offering document for details. 2. Exposure refers to net exposure (long exposure minus short exposure). Due to rounding, percentages shown may not add up to 100%. 3. Classification is based on Global Industry Classification Standard (GICS). 4. Each hedged share class will hedge the Fund's base currency back to its currency of denomination on a best efforts basis. However, the volatility of the hedged classes measured in the Fund's base currency. The hedged classes may be suitable for investors who wish to reduce the impact of changes in exchange rates between their local currency and the Fund's base currency. The hedged classes may be suitable for investors who wish to reduce the impact of changes in exchange rates between their local currency and the Fund's base currency. The hedged classes may be suitable for investors who wish to reduce the impact of changes in exchange rates between their local currency and the Fund's base currency. The hedged classes may be suitable for investors who wish to reduce the impact of changes in exchange rates between their local currency and the Fund's base currency. The hedged classes may be suitable for investors who wish to reduce the impact of changes in exchange rates between their local currency and the Fund's base currency. The hedged classes may be suitable for investors who wish to reduce the impact of changes rates between their local currency and the Fund's base currency. The hedged classes may be suitable for investors who wish to reduce the impact of changes rates between their local currency and the Fund's base currency. The hedged class is calculated and the head of the part of the part of the part of the fund in the fund's local cu

Investment involves risk. The price of units may go down as well as up and past performance is not indicative of future results. Investors should read the explanatory memorandum for details and risk factors in particular those associated with investment in emerging markets. The information provided does not constitute investment advice and it should not be relied on as such. All material has been obtained from sources believed to be reliable, but its accuracy is not guaranteed.