Value Partners **High-Dividend Stocks Fund**



: USD1,940.3 million



 $Morningstar\ Rating^{\text{TM}^{\star}}$ As at 30-06-2021

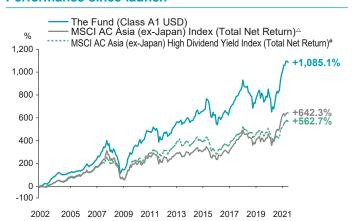
June 2021

- Value Partners High-Dividend Stocks Fund (The "Fund") primarily invests in higher yielding equity and debt securities in the Asian region.
- The Fund may invest in higher-yielding equity and debt securities that are below investment grade. Such investments can involve greater risks due to the spéculative nature.
- The Fund may invest in China and other markets of the Asian region, therefore is subject to emerging market risks. Generally, investments in emerging markets are more volatile than investments in developed markets due to additional risks relating to political, social, economic and regulatory uncertainty. The value of the Fund can be extremely volatile and could go down substantially within a short period of time. It is possible that the entire value of your investment could be lost.
- The Fund may also invest in derivatives which can involve material risks, e.g. counterparty default risk, insolvency or liquidity risk, and may expose the Fund to significant losses.
- In respect of the distribution units for the Fund, the Manager currently intends to make monthly dividend distribution. However, the distribution rate is not guaranteed. Distribution yield is not indicative of the return of the Fund. Distribution may be paid from capital of the Fund. Investors should note that where the payment of distributions are paid out of capital, this represents and amounts to a return or withdrawal of part of the amount you originally invested or capital gains attributable to that and may result in an immediate decrease in the value of units.
- You should not make investment decision on the basis of this material alone. Please read the explanatory memorandum for details and risk

Investment objective

The Fund aims to provide capital appreciation to unitholders by investing primarily in a portfolio of relatively higher yielding equity and debt securities in Asian region.

Performance since launch



Performance update

	Class A1 USD	Class A2 MDis USD	Class A Acc RMB	MSCI AC Asia (ex-Japan) Index (Total Net Return)	
Year-to-date	+9.6%	+9.6%	+9.7%	+6.4%	+8.4%
One month	-0.8%	-0.7%	+0.8%	-0.1%	-2.5%
One year	+41.7%	+41.7%	+32.1%	+39.6%	+28.2%
Three years	+28.5%	+28.6%	+25.8%	+41.3%	+19.8%
Five years	+68.7%	+67.1%	+63.7%	+96.8%	+52.4%
Total return since launch	+1,085.1%	+96.2%	+87.1%	+642.3%	+562.7%
Annualized return since launch '	+14.0%	+8.0%	+9.0%	+11.2%	+10.6%

NAVs & codes

Classes 1	NAV	ISIN	Bloomberg
Class A1 USD	117.29	HK0000288735	VALASHY HK
Class A1 HKD ²	910.7686	HK0000288735	VALASHY HK
Class A Acc RMB Hedged	17.05	HK0000288719	VALHAHR HK
Class A Acc RMB Unhedged	18.71	HK0000288727	VALHAUR HK
Class A2 MDis USD	12.88	HK0000288743	VALHYA2 HK
Class A2 MDis HKD	11.77	HK0000288784	VALHA2H HK
Class A2 MDis AUD Hedged	10.66	HK0000288750	VALHA2A HK
Class A2 MDis CAD Hedged	11.07	HK0000288768	VALHA2C HK
Class A2 MDis GBP Hedged	10.47	HK0000288776	VALHDSF HK
Class A2 MDis NZD Hedged	11.10	HK0000288792	VALHA2N HK
Class A2 MDis RMB Hedged	11.24	HK0000288800	VALHRMB HK
Class A2 MDis RMB Unhedged	11.20	HK0000288818	VAHYRMB HK
Class A2 MDis SGD Hedged	12.17	HK0000288867	VALHA2S HK

Dividend information - Class A2 MDis ³

Classes ¹	Dividend per unit 4	Annualized yield ⁵	Ex-dividend date
Class A2 MDis USD	0.0360	3.4%	30-6-2021
Class A2 MDis HKD	0.0329	3.4%	30-6-2021
Class A2 MDis AUD Hedged	0.0298	3.4%	30-6-2021
Class A2 MDis CAD Hedged	0.0302	3.3%	30-6-2021
Class A2 MDis GBP Hedged	0.0282	3.2%	30-6-2021
Class A2 MDis NZD Hedged	0.0322	3.5%	30-6-2021
Class A2 MDis RMB Hedged	0.0386	4.1%	30-6-2021
Class A2 MDis RMB Unhedged	0.0336	3.6%	30-6-2021
Class A2 MDis SGD Hedged	0.0335	3.3%	30-6-2021

The Fund - Class A1 USD: Monthly performance from 1 Jan 2012 to 30 Jun 2021

Year	Jan	Feb	Mar	Apr	May	Jun	Jul	Aug	Sep	Oct	Nov	Dec	Annual
2012	+7.5%	+4.7%	-1.7%	+2.2%	-6.5%	+1.5%	+2.4%	+0.4%	+5.5%	+3.1%	+1.7%	+2.4%	+25.2%
2013	+3.7%	+0.4%	-0.8%	+1.5%	+1.7%	-5.6%	+2.3%	-0.1%	+2.5%	+2.7%	+1.6%	-1.5%	+8.1%
2014	-4.4%	+1.8%	+0.7%	+0.2%	+3.8%	+1.8%	+5.9%	+1.2%	-4.1%	+0.3%	+1.8%	+0.6%	+9.4%
2015	+0.8%	+1.2%	+1.1%	+11.2%	-0.7%	-1.8%	-6.4%	-9.5%	-1.6%	+6.4%	-3.8%	+0.9%	-3.7%
2016	-10.5%	-1.7%	+9.7%	+0.4%	-2.7%	+2.6%	+4.1%	+2.0%	+2.3%	-2.2%	-0.6%	-2.3%	-0.2%
2017	+6.3%	+3.2%	+1.7%	+1.1%	+2.8%	+1.9%	+3.5%	+0.4%	+1.0%	+3.3%	+1.2%	+2.4%	+32.9%
2018	+6.8%	-4.8%	-1.1%	-0.0%	+0.8%	-5.5%	-0.5%	-2.4%	-1.2%	-11.3%	+6.0%	-0.5%	-14.2%
2019	+5.3%	+3.1%	+3.3%	+1.6%	-7.5%	+5.1%	-2.4%	-6.3%	+1.8%	+4.2%	-1.0%	+8.0%	+14.9%
2020	-6.1%	-3.0%	-13.1%	+5.8%	-2.1%	+7.5%	+7.7%	+3.5%	-1.7%	+2.7%	+9.0%	+5.5%	+13.9%
2021 (YTD)	+2.6%	+4.5%	+0.1%	+3.0%	-0.1%	-0.8%							+9.6%

- MSCI AC Asia Pacific (ex-Japan) Index (Total Net Return) was used up to 30 Apr 2016, thereafter it is the MSCI AC Asia (ex-Japan) Index (Total Net Return) due to a change in investment profile MSCI (Total Net Return) Indices takes into account of dividend reinvestment after deduction of withholding tax.
- MSCI AC Asia Pacific (ex-Japan) High Dividend Yield Index (Total Net Return) was used up to 30 Apr 2016, thereafter it is the MSCI AC Asia (ex-Japan) High Dividend Yield Index (Total Net Return) due to a change in investment profile. MSCI (Total Net Return) Indices takes into account of dividend reinvestment after deduction of withholding tax.

Annualized return is calculated from inception based on published NAV.

43rd Floor, The Center, 99 Queen's Road Central, Hong Kong Hotline: Hong Kong (852) 2143 0688 | Singapore (65) 6718 0380 Email: fis@vp.com.hk www.valuepartners-group.com









Top holdings

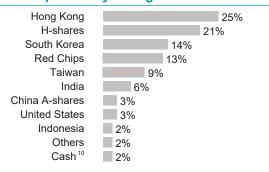
Industry ⁶	%
Semiconductors & semiconductor equipment	5.4
Technology, hardware & equipment	5.0
Banks	4.7
Telecom services	3.6
Media & entertainment	3.0
Retailing	2.6
Real estate	2.5
Pharmaceuticals, biotechnology & life sciences	2.5
Real estate	2.3
Semiconductors & semiconductor equipment	2.3
	Semiconductors & semiconductor equipment Technology, hardware & equipment Banks Telecom services Media & entertainment Retailing Real estate Pharmaceuticals, biotechnology & life sciences Real estate Semiconductors &

These securities constitute 34% of the Fund

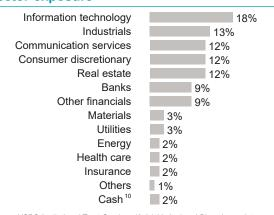
Portfolio characteristics

As at 30 Jun 2021	7				
Price/earnings rati	0				7.9 times
Price/book ratio					1.0 times
Portfolio yield					4.3%
Yield to maturity/p	ut				N/A
	Class A1 USD	Class A2 MDis USD		MSCI AC Asia (ex-Japan) Index (Total Net Return)△	MSCI AC Asia (ex-Japan) High Dividend Yield Index (Total Net Return)*
Annualized volatility (3 years) 8	18.1%	18.1%	15.1%	18.0%	17.6%

Geographical exposure by listing 9



Sector exposure 6,9



Fund facts

Manager:	Value Partners Hong Kong Limited
Base currency:	USD
Trustee:	HSBC Institutional Trust Services (Asia) Limited
Custodian:	HSBC Institutional Trust Services (Asia) Limited
Launch date:	Class A1 USD - 2 Sep 2002
	Class A2 MDis USD - 28 Sep 2012
	Class A2 MDis HKD - 23 Sep 2013
	Class A2 MDis AUD/CAD/NZD Hedged - 23 Sep 2013
	Class A Acc RMB Unhedged - 20 Mar 2014
	Class A2 MDis RMB Unhedged - 1 Sep 2014
	Class A2 MDis RMB Hedged - 10 Sep 2014
	Class A Acc RMB Hedged - 11 Sep 2014
	Class A2 MDis GBP Hedged - 12 Mar 2015
	Class A2 MDis SGD Hedged - 23 Jan 2017
Dividend policy 3:	Class A2 MDis – aim at monthly distribution,

subject to Manager's discretion

Fee structure

	Class A1	Class A2 MDis	Class A Acc		
Minimum subscription	USD10,000 or HKD equivalent ²	USD10,000 / HKD80,000 / AUD10,000 / CAD10,000 / GBP10,000 / RMB60,000 / NZD10,000 / SGD10,000	RMB60,000		
Minimum subsequent subscription	USD5,000 or HKD equivalent ²	USD5,000 / HKD40,000 / AUD5,000 / CAD5,000 / GBP5,000 / RMB30,000 / NZD5,000 / SGD5,000	RMB30,000		
Subscription fee	Up to 5%				
Management fee	1.25% p.a.				
Performance fee 11	15% of profit (High-on-high principle)				
Redemption fee	Nil				
Dealing day		Daily			

Senior investment staff

Co-Chairmen & Co-Chief Investment Officers:

Cheah Cheng Hye, Louis So

Senior Investment Directors: Norman Ho, CFA, Renee Hung Investment Directors: Chung Man Wing; Yu Chen Jun; Michelle Yu, CFA Senior Fund Managers: Lillian Cao; Anthony Chan, CFA; Kelly Chung, CFA; Doris Ho; Glenda Hsia; Amy Lee, CFA, CAIA; Luo Jing, CFA; Frank Tsui

Key corporate awards



Asia ex-Japan Equity House: Best-in-Class ¹² Greater China Equity House: Outstanding Achiever ¹² ~ Benchmark Fund of the Year Awards 2018,

Offshore China Equity (10-year) 13 ~ Insight & Mandate, Professional Investment Awards 2018

Scan QR code for fund documents14:



Source: HSBC Institutional Trust Services (Asia) Limited and Bloomberg, data as at the last valuation date of the month as stated above, unless stated otherwise. Performance is calculated on NAV to NAV in base currency with dividend reinvested and net of fees. All indices are for reference only. Our portfoliol disclosure policy can be obtained from the Investment Manager upon request to email fis@up com.hk.
*© Morningstar 2021. All Rights Reserved. The information contained herein: (1) is proprietary to Morningstar and/or its content providers: (2) may not be copied or distributed; and (3) is not warranted to be accurate, complete or timely. Neither Morningstar nor its content providers are responsible for any damages or losses arising from any use of this information. 1. Each hedged share class will hedge the Fund's base currency or denomination on a best efforts basis. However, the volatility of the hedged classes measured in the Fund's base currency. 2. Investors should note that the base currency in the Fund is in USD. The HKD equivalent NAV per unit is for reference only and should not be used for subscription or redemption purpose. Conversion to the base currency of the Fund will normally take place at the prevailing rate (as determined by the Fund's Trustee or Custodian) on the corresponding fund dealing day. Investors should be aware of possible risks resulting from fluctuations of exchange rates against USD. 3. The Manager currently intends to make monthly dividend distribution in respect of the A2 MDis Classes; actual dividend payout will be subject to the Manager's discretion. Distribution may be paid from capital of the Fund. Investors should note that where the payment of distributions are paid out of capital is represents and amounts to a return or withdrawal of part of the amount that have been originally invested or capital gains attributable to that and may result in an immediate decrease in the value of units. For A1 Class units. Manager will review dividend distribution at its discretion once Source: HSBC Institutional Trust Services (Asia) Limited and Bloomberg, data as at the last valuation date of the month as stated above, unless stated otherwise. Performance is calculated on NAV to NAV

you choose not to do so, you should consider whether the investment selected is suitable for you.

For Singapore investors: The Fund is registered as a restricted foreign scheme in Singapore and will only be distributed to (i) institutional investors and (ii) accredited investors and certain other persons in Singapore in accordance with section 304 and 305 of the Securities and Futures Act. Value Partners Asset Management Singapore Pte Ltd, Singapore Company Registration No. 200808225G. This advertisement has not been reviewed by the Monetary Authority of Singapore.

This document has not been reviewed by the Securities and Futures Commission of Hong Kong. Issuer: Value Partners Hong Kong Limited.