# **Value Partners Health Care Fund**

A Sub-Fund of Value Partners Ireland Fund ICAV A UCITS-Compliant Fund<sup>1</sup> NAV per unit: Class A USD Unhedged - USD11.82

Fund size : USD109.1 million



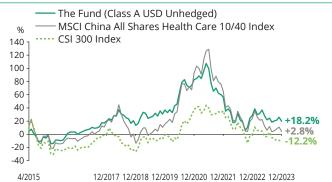
## December 2023

- Value Partners Health Care Fund (the "Fund") primarily invests in equities and equity-related securities in healthcare companies on a worldwide basis.
- The investments of the Fund are concentrated in the health care sector which are subject to greater influences from government policies and regulations than those of other industries. The value of the Fund may be more volatile than that of a fund having a more diverse portfolio of investments.
- Investing in PRC market exposes the Fund to additional risks including currency repatriation risk, uncertainty of taxation policies and risk associated with StockConnects. The Fund may also expose to RMB currency and conversion risk.
- Investing in small/mid-capitalization securities may have lower liquidity and their prices are more volatile to adverse economic developments.
- The Fund may also invest in derivatives and debt securities that are below investment grade or unrated which can involve material risks, e.g. counterparty default risk, insolvency or liquidity risk, and may expose the Fund to significant losses.
- You should not make investment decision on the basis of this marketing material alone. Please read the prospectus for details and risk factors.

#### **Investment objective**

The Fund aims to achieve long-term capital growth by investing primarily in equities and equity related securities in healthcare companies, such as pharmaceuticals, biotechnology, healthcare services and medical technology and supplies, on a worldwide basis.

#### **Performance since launch**



#### **Performance update**

	Class A USD Unhedged	MSCI China All Shares Health Care 10/40 Index	CSI 300 Index
Year-to-date	-7.4%	-16.4%	-10.9%
One month	-5.1%	-6.2%	-1.2%
One year	-7.4%	-16.4%	-10.9%
Three years	-35.2%	-46.6%	-35.2%
Five years	+5.4%	+21.9%	+23.0%
Total return since launch	+18.2%	+2.8%	-12.2%
Annualized return since launch ^	+1.9%	+0.3%	-1.5%

## NAVs & codes

Classes	NAV	ISIN	Bloomberg
Class A USD Unhedged	11.82	IE00BSM8VZ90	VPHCUAU ID
Class A HKD Unhedged	11.57	IE00BSM8VQ00	VPHCUAH ID
Class A SGD Unhedged	8.35	IE00BSM8VV52	VPHCUAS ID
Class A EUR Unhedged	6.62	IE00BSM8VN78	VPHCUAE ID
Class A RMB Unhedged	6.74	IE00BSM8VR17	VPHCUAR ID
Class A SGD Hedged	5.89	IE00BSM8VW69	VPHCHAS ID
Class RDR USD Unhedged	9.79	IE00065ER415	VPHCRDH ID

## **Top holdings**

Industry <sup>2</sup>	%
Health care equipment	9.1
Life sciences tools & services	8.5
Biotechnology	7.7
Pharmaceuticals	7.6
Pharmaceuticals	5.9
Pharmaceuticals	5.4
Health care distributors	4.9
Pharmaceuticals	4.7
Pharmaceuticals	4.6
Biotechnology	3.6
	Health care equipment Life sciences tools & services Biotechnology Pharmaceuticals Pharmaceuticals Pharmaceuticals Health care distributors Pharmaceuticals Pharmaceuticals

These securities constitute 62% of the Fund.

#### Portfolio characteristics <sup>3</sup>

Price/earnings ratio		14	4.6 times
Price/book ratio		2	.3 times
Portfolio yield			2.3%
	Class A USD Unhedged	MSCI China All Shares Health Care 10/40 Index	CSI 300 Index
Annualized volatility (3 years) <sup>4</sup>	22.0%	25.7%	20.1%

## The Fund – Class A USD Unhedged: Monthly performance

-												
Jan	Feb	Mar	Apr	May	Jun	Jul	Aug	Sep	Oct	Nov	Dec	Annual
N/A	N/A	N/A	+2.5%	+3.6%	-6.2%	-5.3%	-7.5%	+0.3%	+7.5%	-1.7%	+4.1%	-3.7%
-12.9%	-0.1%	+6.7%	-0.1%	-1.1%	+1.1%	+5.5%	+5.6%	+2.3%	-0.2%	+0.0%	-3.4%	+1.9%
+2.3%	+1.6%	+2.0%	+1.3%	+0.8%	+2.7%	-1.6%	+0.7%	+1.5%	+5.9%	-0.7%	+2.7%	+20.8%
+3.1%	-1.9%	+6.0%	-0.6%	+7.6%	-4.9%	-1.5%	-3.1%	-1.0%	-5.7%	+3.2%	-5.7%	-5.4%
+2.9%	+8.1%	+5.9%	-1.1%	-5.9%	+1.4%	+1.1%	+3.7%	-3.2%	+6.3%	-3.8%	+5.0%	+21.0%
-2.9%	+3.2%	-3.1%	+8.1%	+1.7%	+12.7%	+9.2%	+2.4%	-4.6%	-2.0%	+1.8%	+5.1%	+34.4%
+1.0%	+2.1%	-2.1%	+6.4%	+5.7%	-4.0%	-11.3%	-6.7%	+3.0%	-4.7%	-1.4%	-2.4%	-14.8%
-14.0%	+2.8%	-3.6%	-12.5%	+1.0%	+11.4%	-8.0%	-2.8%	-10.5%	+4.4%	+12.8%	+3.7%	-17.8%
+7.4%	-6.3%	+1.5%	+3.9%	-6.5%	-4.9%	+2.1%	-4.9%	+1.3%	+1.4%	+3.7%	-5.1%	-7.4%
	N/A -12.9% +2.3% +3.1% +2.9% -2.9% +1.0% -14.0%	N/A         N/A           -12.9%         -0.1%           +2.3%         +1.6%           +3.1%         -1.9%           +2.9%         +8.1%           -2.9%         +3.2%           +1.0%         +2.1%           -14.0%         +2.8%	N/A         N/A         N/A           -12.9%         -0.1%         +6.7%           +2.3%         +1.6%         +2.0%           +3.1%         -1.9%         +6.0%           +2.9%         +8.1%         +5.9%           -2.9%         +3.2%         -3.1%           +1.0%         +2.1%         -2.1%           -14.0%         +2.8%         -3.6%	N/A         N/A         N/A         +2.5%           -12.9%         -0.1%         +6.7%         -0.1%           +2.3%         +1.6%         +2.0%         +1.3%           +3.1%         -1.9%         +6.0%         -0.6%           +2.9%         +8.1%         +5.9%         -1.1%           -2.9%         +3.2%         -3.1%         +8.1%           +1.0%         +2.1%         -2.1%         +6.4%           -14.0%         +2.8%         -3.6%         -12.5%	N/A         N/A         N/A         +2.5%         +3.6%           -12.9%         -0.1%         +6.7%         -0.1%         -1.1%           +2.3%         +1.6%         +2.0%         +1.3%         +0.8%           +3.1%         -1.9%         +6.0%         -0.6%         +7.6%           +2.9%         +8.1%         +5.9%         -1.1%         -5.9%           -2.9%         +3.2%         -3.1%         +8.1%         +1.7%           +1.0%         +2.1%         -2.1%         +6.4%         +5.7%           -14.0%         +2.8%         -3.6%         -12.5%         +1.0%	N/A         N/A         N/A         +2.5%         +3.6%         -6.2%           -12.9%         -0.1%         +6.7%         -0.1%         -1.1%         +1.1%           +2.3%         +1.6%         +2.0%         +1.3%         +0.8%         +2.7%           +3.1%         -1.9%         +6.0%         -0.6%         +7.6%         -4.9%           +2.9%         +8.1%         +5.9%         -1.1%         -5.9%         +1.4%           -2.9%         +3.2%         -3.1%         +8.1%         +1.7%         +12.7%           +1.0%         +2.1%         -2.1%         +6.4%         +5.7%         -4.0%           -14.0%         +2.8%         -3.6%         -12.5%         +1.0%         +11.4%	N/A         N/A         N/A         +2.5%         +3.6%         -6.2%         -5.3%           -12.9%         -0.1%         +6.7%         -0.1%         -1.1%         +1.1%         +5.5%           +2.3%         +1.6%         +2.0%         +1.3%         +0.8%         +2.7%         -1.6%           +3.1%         -1.9%         +6.0%         -0.6%         +7.6%         -4.9%         -1.5%           +2.9%         +8.1%         +5.9%         -1.1%         -5.9%         +1.4%         +1.1%           -2.9%         +3.2%         -3.1%         +8.1%         +1.7%         +12.7%         +9.2%           +1.0%         +2.1%         -2.1%         +6.4%         +5.7%         -4.0%         -11.3%           -14.0%         +2.8%         -3.6%         -12.5%         +1.0%         +11.4%         -8.0%	N/A         N/A         N/A         +2.5%         +3.6%         -6.2%         -5.3%         -7.5%           -12.9%         -0.1%         +6.7%         -0.1%         -1.1%         +1.1%         +5.5%         +5.6%           +2.3%         +1.6%         +2.0%         +1.3%         +0.8%         +2.7%         -1.6%         +0.7%           +3.1%         -1.9%         +6.0%         -0.6%         +7.6%         -4.9%         -1.5%         -3.1%           +2.9%         +8.1%         +5.9%         -1.1%         -5.9%         +1.4%         +1.1%         +3.7%           -2.9%         +3.2%         -3.1%         +8.1%         +1.7%         +12.7%         +9.2%         +2.4%           +1.0%         +2.1%         -2.1%         +6.4%         +5.7%         -4.0%         -11.3%         -6.7%           -14.0%         +2.8%         -3.6%         -12.5%         +1.0%         +11.4%         -8.0%         -2.8%	N/A         N/A         N/A         +2.5%         +3.6%         -6.2%         -5.3%         -7.5%         +0.3%           -12.9%         -0.1%         +6.7%         -0.1%         -1.1%         +1.1%         +5.5%         +5.6%         +2.3%           +2.3%         +1.6%         +2.0%         +1.3%         +0.8%         +2.7%         -1.6%         +0.7%         +1.5%           +3.1%         -1.9%         +6.0%         -0.6%         +7.6%         -4.9%         -1.5%         -3.1%         -1.0%           +2.9%         +8.1%         +5.9%         -1.1%         -5.9%         +1.4%         +1.1%         +3.7%         -3.2%           -2.9%         +3.2%         -3.1%         +8.1%         +1.7%         +12.7%         +9.2%         +2.4%         -4.6%           +1.0%         +2.1%         -2.1%         +6.4%         +5.7%         -4.0%         -11.3%         -6.7%         +3.0%           -14.0%         +2.8%         -3.6%         -12.5%         +1.0%         +11.4%         -8.0%         -2.8%         -10.5%	N/A         N/A         N/A         +2.5%         +3.6%         -6.2%         -5.3%         -7.5%         +0.3%         +7.5%           -12.9%         -0.1%         +6.7%         -0.1%         -1.1%         +1.1%         +5.5%         +5.6%         +2.3%         -0.2%           +2.3%         +1.6%         +2.0%         +1.3%         +0.8%         +2.7%         -1.6%         +0.7%         +1.5%         +5.9%           +3.1%         -1.9%         +6.0%         -0.6%         +7.6%         -4.9%         -1.5%         -3.1%         -1.0%         -5.7%           +2.9%         +8.1%         +5.9%         -1.1%         -5.9%         +1.4%         +1.1%         +3.7%         -3.2%         +6.3%           -2.9%         +3.2%         -3.1%         +8.1%         +1.7%         +12.7%         +9.2%         +2.4%         -4.6%         -2.0%           +1.0%         +2.1%         -2.1%         +6.4%         +5.7%         -4.0%         -11.3%         -6.7%         +3.0%         -4.7%           -14.0%         +2.8%         -3.6%         -12.5%         +1.0%         +11.4%         -8.0%         -2.8%         -10.5%         +4.4%	N/A         N/A         N/A         +2.5%         +3.6%         -6.2%         -5.3%         -7.5%         +0.3%         +7.5%         -1.7%           -12.9%         -0.1%         +6.7%         -0.1%         -1.1%         +1.1%         +5.5%         +5.6%         +2.3%         -0.2%         +0.0%           +2.3%         +1.6%         +2.0%         +1.3%         +0.8%         +2.7%         -1.6%         +0.7%         +1.5%         +5.9%         -0.2%         +0.0%           +3.1%         -1.9%         +6.0%         -0.6%         +7.6%         -4.9%         -1.5%         -3.1%         -1.0%         -5.7%         +3.2%           +2.9%         +8.1%         +5.9%         -1.1%         -5.9%         +1.4%         +1.1%         +3.7%         -3.2%         +6.3%         -3.8%           -2.9%         +3.2%         -3.1%         +8.1%         +1.7%         +12.7%         +9.2%         +2.4%         -4.6%         -2.0%         +1.8%           +1.0%         +2.1%         -2.1%         +6.4%         +5.7%         -4.0%         -11.3%         -6.7%         +3.0%         -4.7%         -1.4%           -14.0%         +2.8%         -3.6%         -12.5%         +1.0%	N/A         N/A         N/A         +2.5%         +3.6%         -6.2%         -5.3%         -7.5%         +0.3%         +7.5%         -1.7%         +4.1%           -12.9%         -0.1%         +6.7%         -0.1%         -1.1%         +1.1%         +5.5%         +5.6%         +2.3%         -0.2%         +0.0%         -3.4%           +2.3%         +1.6%         +2.0%         +1.3%         +0.8%         +2.7%         -1.6%         +0.7%         +1.5%         +5.9%         -0.2%         +0.0%         -3.4%           +3.1%         -1.9%         +6.0%         -0.6%         +7.6%         -4.9%         -1.5%         -3.1%         -1.0%         -5.7%         +3.2%         -5.7%           +2.9%         +8.1%         +5.9%         -1.1%         -5.9%         +1.4%         +1.1%         +3.7%         -3.2%         +6.3%         -3.8%         +5.0%           -2.9%         +3.2%         -3.1%         +1.1%         +1.2%         +9.2%         +2.4%         -4.6%         -2.0%         +1.8%         +5.1%           +1.0%         +2.1%         -2.1%         +6.4%         +5.7%         -4.0%         -11.3%         -6.7%         +3.0%         -4.7%         -1.4%         -2.4

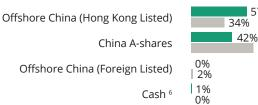
^ Annualized return is calculated from inception based on published NAV.

43rd Floor, The Center, 99 Queen's Road Central, Hong Kong | www.valuepartners-group.com Hotline: Hong Kong (852) 2143 0688 | Singapore (65) 6718 0380 | Email: fis@vp.com.hk



### Geographical exposure by listing <sup>5</sup>

The Fund

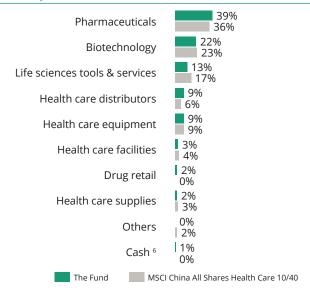


MSCI China All Shares Health Care 10/40

57%

64%

#### Sector exposure 2,5



#### **Fund facts**

Base currency: Launch date:	Carne Global Fund Managers (Ireland) Limited Value Partners Hong Kong Limited USD 8 Apr 2015 - Class A USD Unhedged 9 Apr 2015 - Class A HKD Unhedged 20 Jun 2018 - Class A SGD Unhedged 17 Jun 2021 - Class A EUR Unhedged - Class A RMB Unhedged - Class A SGD Hedged 4 Aug 2023 - Class RDR USD Unhedged
Dealing frequency: Depositary:	Daily, Cutoff time 11:59am Irish time HSBC Continental Europe

#### HSBC Continental Europe

#### Fee structure & Subscription information

	Class A	Class Z	Class RDR <sup>7</sup>	
Minimum subscription:	USD10,000 / HKD80,000 / SGD10,000 / EUR10,000 / RMB60,000	),000 / RMB6,000,000 / USD ),000 / USD1,000,000 USD ),000 / USD1,000,000		
Initial subscription fee:	Up to 5% of issue price			
Management fee:	1.5% p.a.	1.0% p.a.	0.75% p.a.	
Redemption fee:		Currently nil		

Source: HSBC Institutional Trust Services (Ireland) DAC and Bloomberg, data as at the last valuation date of the month as stated above, unless stated otherwise. Performance is calculated on NAV to NAV in base currency with dividend reinvested and net of fees. All indices are for reference only. Our portfolio disclosure policy can be obtained from the Investment Manager upon request to email fis@vp.com.hk.

**1.** Value Partners Health Care Fund is a sub-fund of Value Partners Ireland Fund ICAV (formerly Value Partners Ireland Fund plc), is an umberlia scheme with segregated liability between sub-funds authorised by the Central Bank of Ireland ("Central Bank") as an undertaking for collective investment in transferable securities pursuant to the European Communities (Undertakings for Collective Investment in transferable securities authorised by the Central Bank. Authorisation by the Central Bank shall not constitute a warranty as to the performance of the ICAV is authorised and supervised by the Central Bank. Authorisation by the Central Bank shall not constitute a warranty as to the performance of the ICAV and the Central Bank shall not liable for the performance or default of the ICAV. **2.** Classification is based on Global Industry Classification Standard (GICS). **3.** The profile is based on market consensus forecast as derived from FactSet and Bloomberg. Harmonic mean methodology is applied to calculate the forecast P/E ratio and P/B ratio. Portfolio yield is the weighted average of the total dividend yield of all securities in the portfolio. **4.** Volatility is a measure of the theoretical risk in terms of standard deviation, based on monthly return over the past 3 years. **5.** Exposure fers to net exposure (long exposure minus short exposure). Derivatives e.g. index futures are calculated based on P/L instead of notional exposure. **6.** Cash includes receivables and payables (except cash for collaterals and margins). **7.** Class RDR Shares are only available for subscription to certain financial intermediaries or institutions for their investment services, which are exclusively remunerated by their clients, and either have separate fee based advisory arrangements with their clients or provide independent advice or discretionary portfolio management; or other investors or intermediaries at the Directors' or their delegates' discretion.

This document does not constitute an offer to anyone, or a solicitation by anyone, to subscribe for shares of Value Partners Ireland Fund ICAV. Nothing in this document should be construed as advice and is therefore not a recommendation to buy or sell shares. Subscriptions for shares of the Fund can only be made on the basis of its latest Key Investor Information Document, prospectus and supplement together with the latest audited annual report (and subsequent unaudited semi-annual report, if published), copies of which can be obtained, free of charge, from www.valuepartners-group.com, your financial adviser or your regional contact. An investment in the Fund entails risks, which are fully described in the prospectus.

Glascribed in the prospectus.
For Distribution in European Economic Area and the UK: In relation to each member state of the EEA and the UK (each a "Relevant State"), this document may only be distributed and the shares of the Fund may only be offered or placed in a Relevant State to the extent that: (1) the Fund is permitted to be marketed to investors in the Relevant State in accordance with UCITS (as implemented into the local law/regulation/as it forms part of local law of the Relevant State); or (2) this document may otherwise be lawfully distributed and the shares of the Fund may otherwise be lawfully distributed and the shares of the Fund may otherwise be lawfully distributed and the shares of the Fund may otherwise be lawfully distributed and the shares of the Fund may otherwise be lawfully distributed and the shares of the Fund may otherwise be lawfully distributed and the shares of the Fund may otherwise be lawfully distributed and the shares of the Fund may otherwise be lawfully distributed into the local law/regulation/as it forms part of local law of the Relevant State (including at the initiative of the investor). Nothing contained in this document constitutes a solicitation, recommendation, endorsement, or offer by Value Partners Hong Kong Ltd. to buy or sell any products in this, or in any other, jurisdiction in which such and the shares of the EAA' to and/or is directed only at persons who are professional clients or eligible counterparties for the purposes of the FCA's Conduct of Business Sourcebook. The opportunity to invest in the Fund Kingdom.
For Distribution in Singapore: The Fund is registered as a restricted foreign scheme in Singapore and will only be distributed to (i) institutional investors and certain other persons in Singapore in accordance with section 304 and 305 of the Securities and Futures Act. Value Partners Asset Management Singapore Pte Ltd, Singapore Company Registration No. 200808225G. This material has not been reviewed by the Monetary Authority of Sing

2