Value Partners Fund Series Value Partners China A-Share Select Fund

Value Partners

NAV per unit: Class A RMB (CNH) - RMB15.32 : USD76.0 million (RMB510.9 million)



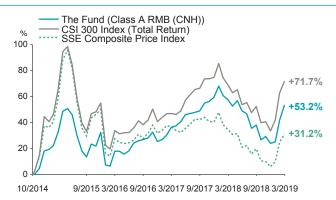
March 2019

- Value Partners China A-Share Select Fund (The "Fund") invests primarily in RMB-denominated equities in China.
- The Fund is also subject to concentration risk as a result of investing only in China. Adverse developments in such region may affect the value of the underlying securities in which the Fund invests. The value of the Fund can be extremely volatile and could go down substantially within a short period of time. It is possible that the entire value of your investment could be lost.
- The Fund intends to invest predominantly in China A Shares directly, via its Manager's RQFII quota. Investors will be subject to certain risks including repatriation risk, custodial risk, regulatory risk and risks associated with the Manager's RQFII status. In addition, the RQFII policy and rules are relatively new and there may be uncertainty in implementation and such policy and rules are subject to change. All these may adversely impact the Fund.
- The Fund and its primary investments are denominated in RMB. RMB is currently not a freely convertible currency and is subject to foreign exchange control policies, as well as repatriation restrictions imposed by the PRC government. Investors whose base currencies of investments are not in RMB should take into account the potential risk of loss arising from fluctuations in value between such currencies and the RMB.
- The Fund may invest in debt securities including those that are below investment grade/unrated, and may involve greater risks, including credit risk, issuer-specific risk, counterparty risk and sovereign debt risk. The Fund may also invest in derivatives which can involve material risks, e.g. counterparty default risk, insolvency or liquidity risk. All these may expose the Fund to significant losses.
- You should not make investment decision on the basis of this material alone. Please read the explanatory memorandum for details and risk factors.

Investment objective

To achieve long-term capital growth and income appreciation by predominately investing in RMB-denominated equities in the PRC utilizing the Manager's RQFII guota.

Performance since launch



Performance update

	The Fund (Class A RMB (CNH))	CSI 300 Index (Total Return)	SSE Composite Price Index
One month	+8.0%	+5.5%	+5.1%
Three months	+23.6%	+28.7%	+23.9%
Year-to-date	+23.6%	+28.7%	+23.9%
One year	-2.8%	+1.6%	-2.5%
Three years	+29.9%	+28.4%	+2.9%
Since launch	+53.2%	+71.7%	+31.2%
Annualized return ^	+10.0%	+12.9%	+6.3%
Annualized volatility ^	20.8%	26.8%	25.8%

Top 5 securities holdings


Name	Industry ²	%
China Merchants Shekou Industrial Zone Holdings Co Ltd	Real estate	7.4
China CYTS Tours Holding Co Ltd	Consumer services	6.9
China Railway Hi-tech Industry Corporation Limited	Capital goods	6.9
Tianjin Zhongxin Pharmaceutical Group Corporation Limited	Pharmaceuticals, biotechnology & life sciences	4.2
Guangzhou Baiyun International Airport Co Ltd	Transportation	4.1

These stocks constitute 30% of the Fund

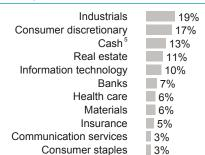
Portfolio characteristics

As at 29 Mar 2019	2019 ³
Price/earnings ratio	12.8 times
Price/book ratio	1.8 times
Portfolio yield	2.3%

Geographical exposure by listing 4



Sector exposure 2,4



The Fund - Class A RMB (CNH): Monthly performance

		(,	, 10.0									
Year	Jan	Feb	Mar	Apr	May	Jun	Jul	Aug	Sep	Oct	Nov	Dec	Annual
2014	N/A	N/A	N/A	N/A	N/A	N/A	N/A	N/A	N/A	+0.0%	+4.8%	+12.7%	+18.1% 6
2015	+0.9%	+2.5%	+8.7%	+11.9%	+1.4%	-3.3%	-11.0%	-9.0%	-4.0%	+8.8%	-1.3%	+8.7%	+12.1%
2016	-19.0%	-0.7%	+10.8%	-0.1%	-1.9%	+2.2%	+5.1%	+1.4%	+0.8%	+0.9%	+3.5%	-5.4%	-5.3%
2017	+1.1%	+2.7%	+4.8%	+0.7%	+2.4%	+3.8%	+0.5%	+0.6%	+0.7%	+4.0%	+0.8%	+2.0%	+27.1%
2018	+5.5%	-4.4%	-1.9%	-3.2%	+2.8%	-5.0%	-1.6%	-7.6%	+1.8%	-8.3%	+2.1%	-4.1%	-22.3%
2019 (YTD)	+1.0%	+13.3%	+8.0%										+23.6%

Annualized return and volatility are calculated from inception. Volatility is a measure of the theoretical risk in terms of standard deviation; in general, the lower the number, the less risky the investment, and vice versa.

NAVs & codes

Classes 7	NAV	ISIN	Bloomberg
Class A RMB (CNH)	15.32	HK0000220001	VPCAARM HK
Class A USD Unhedged	14.07	HK0000220019	VPCAAUU HK
Class A USD Hedged	13.55	HK0000220027	VPCAAUH HK
Class A HKD Unhedged	14.16	HK0000220035	VPCAAHU HK
Class A HKD Hedged	13.34	HK0000220043	VPCAAHH HK
Class A GBP Unhedged	15.99	HK0000220076	VPCAAGU HK
Class A GBP Hedged	12.85	HK0000220084	VPCAAGH HK
Class A AUD Unhedged	14.14	HK0000220092	VPCAAAU HK
Class A AUD Hedged	13.72	HK0000220100	VPCAAAH HK
Class A CAD Hedged	12.58	HK0000220126	VPCAACH HK
Class A EUR Unhedged	13.71	HK0000220050	VPCAAEU HK
Class A EUR Hedged	12.66	HK0000220068	VPCAAEH HK
Class A NZD Unhedged	12.64	HK0000220134	VPCAANU HK
Class A NZD Hedged	13.55	HK0000220142	VPCAANH HK

Fund facts

Value Partners Hong Kong Limited Manager & RQFII holder: Base currency: Trustee:

HSBC Institutional Trust Services (Asia) Limited Custodian: The Hongkong and Shanghai Banking

Corporation Limited

HSBC Bank (China) Company Limited PRC custodian: Class A RMB (CNH) Hedged - 16 Oct 2014 Launch date: Class A USD Unhedged - 29 Oct 2014

Class A AUD/CAD/EUR/HKD/NZD/USD Hedged

- 12 Nov 2014

Class A HKD Unhedged - 13 Nov 2014 Class A GBP Hedged - 14 Nov 2014 Class A GBP Unhedged - 26 Nov 2014 Class A AUD Unhedged - 28 Nov 2014 Class A NZD Unhedged - 16 Jan 2015 Class A EUR Unhedged - 29 Feb 2016

Fee structure

	Class A	
Minimum subscription	RMB60,000 or equivalent	
Minimum subsequent subscription	RMB30,000 or equivalent	
Subscription fee	Up to 5%	
Redemption fee	Nil	
Management fee	1.5% p.a.	
Performance fee 8	15% of profit (High-on-High	
Dealing day	Daily	

Senior investment staff

Chairman & Co-Chief Investment Officer: Cheah Cheng Hye Deputy Chairman & Co-Chief Investment Officer: Louis So

Deputy Chief Investment Officer: Renee Hung Senior Investment Director: Norman Ho, CFA

Investment Directors: Chung Man Wing; Michelle Yu, CFA; Yu Xiao Bo Senior Fund Managers: Anthony Chan, CFA; Kelly Chung, CFA; Doris Ho; Glenda <u>Hsia</u>; Amy <u>Lee</u>, cfa, caia; Philip <u>Li</u>, cfa; <u>Luo</u> Jing, cfa; <u>Yu</u> Chen Jun

Key corporate awards



Benchmark Fund of the Year Awards 2018, Hong Kong Asia ex-Japan Equity House: Best-in-Class®

- Benchmark

I&M Professional Investment Awards 2018 **House Performance Awards:** Offshore China Equity (10-year) 10 ~ Insights & Mandate

Listed Company Awards of Excellence 2018 Outstanding Listed Company (Main Board Category) 11

- Hong Kong Economic Journal

Source: HSBC Institutional Trust Services (Asia) Limited and Bloomberg, data as at the last valuation date of the month as stated above, unless stated otherwise. Performance is calculated on NAV to NAV in base currency with dividend reinvested and net of fees. All indices are for reference only.

1. © 2019 Morningstar, Inc. All Rights Reserved. 2. Classification is based on Global Industry Classification Standard (GICS). 3. The profile is based on market consensus forecast as derived from \$&P Capital IQ and Bloomberg. Harmonic mean methodology is applied to calculate the forecast P/E ratio and P/B ratio. Note that the manager's internal estimates may differ significantly from \$&P Capital IQ and Bloomberg estimates. 4. Exposure refers to net exposure (long exposure minus short exposure). Due to rounding, percentages shown may not add up to 100%.

5. Cash refers to net cash on hand excluding cash for collaterals and margins. 6. Performance shown is calculated based on the Fund's since launch return. 7. Each hedged share class will hedge the Fund's base currency and the equivalent class denominated in the Fund's base currency. The AUD/CAD/EUR/GBP/HKD/NIZO/USD Hedged Classes measured in the Fund's base currency. The AUD/CAD/EUR/GBP/HKD/NIZO/USD Hedged Classes are not recommended for investors whose base currency of investment is not in the aforesaid currencies. 8. Performance fee will only be charged if the NAV at the end of the financial year or upon realization of units exceeds the "high watermark", which is the all-time year-end high of the Fund's NAV. If in any one year, the Fund suffers a loss, no performance fee can be charged in subsequent years until the loss is recovered fully (the high-on-high principle). 9. The award reflects performance up to 31 December 2017. 11. The award recognises listed companies that were able to demonstrate outstanding business performance, create value for investors and showcase strong corporate governance over the past year. The award was bestowed on 5 November 2018.

Investors

Investors should note investment involves risk. The price of units may go down as well as up and past performance is not indicative of future results. Investors should read the explanatory memorandum for details and risk factors in particular those associated with investment in emerging markets. Information herein has been obtained from sources believed to be reliable but Value Partners Hong Kong Limited does not guarantee the accuracy or completeness of the information provided by third parties. Investors should seek advice from a financial adviser before making any investment. In the event that you choose not to do so, you should consider whether the investment selected is suitable for you.

For Singapore investors: The Fund is registered as a restricted foreign scheme in Singapore and will only be distributed to (i) institutional investors and (ii) accredited investors and certain other persons in Singapore in accordance with section 304 and 305 of the Securities and Futures Act. Value Partners Asset Management Singapore Pte Ltd, Singapore Company Registration No. 200808225G. This advertisement has not been reviewed by the Monetary Authority of Singapore.