# Value Partners Fund Series Value Partners Asian Total Return Bond Fund





NAV per unit: USD9.89 (A Acc USD) / USD9.62 (A MDis USD)

: USD51.7 million Fund size

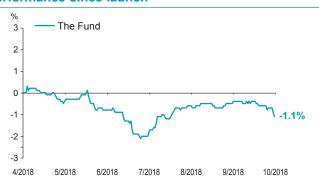
October 2018

- Value Partners Asian Total Return Bond Fund (the "Fund") primarily invests in fixed income securities issued by any Asia Pacific government, government agencies, supra-nationals, banks or companies which derive substantial revenue from or have significant business or economic activities in Asia Pacific or are denominated in any Asia Pacific currency.
- The Fund primarily invests in the Asia Pacific markets and therefore is subject to emerging market and concentration risks. investments in emerging markets are more volatile than investments in developed markets due to additional risks relating to political, social, economic and regulatory uncertainty. Adverse development in such region may affect the value of the underlying securities in which the Fund
- The Fund may also invest in PRC interbank bond market via Bond Connect and is therefore subject to regulatory risks and various risks such as volatility risk, liquidity risk, settlement and counterparty risk. The relevant rules and regulations on investment in the PRC interbank bond market via Bond Connect are subject to change and may adversely impact the Fund.
- The Fund may invest in high yielding securities which may be unrated or below investment grade and financial derivative instruments. The Fund is therefore exposed to additional risks, including volatility risk, valuation risk, leverage risk, liquidity risk, correlation risk, counterparty/credit risk, legal risk, over-the-counter transaction risk and settlement risk.
- In respect of the distribution shares for the Fund, the Manager currently intends to make monthly dividend distribution. However, the distribution rate is not guaranteed. Distribution yield is not indicative of the return of the Fund. Distribution may be paid from capital of the Fund. Investors should note that where the payment of distributions are paid out of capital, this represents and amounts to a return or withdrawal of part of the amount you originally invested or capital gains attributable to that and may result in an immediate decrease of the net asset value per share of the Fund.
- You should not make investment decision on the basis of this marketing material alone. Please read the explanatory memorandum for details and risk factors.

# Investment objective

To provide a competitive total return, consisting of income and capital growth over the medium to longer term, by investing primarily in fixed income securities issued by an Asia Pacific governments, governments agencies, supra-nationals, banks or companies which derive substantial revenue from or have significant business or economic activities in Asia Pacific or are denominated in any Asia Pacific currency.

## Performance since launch



#### Performance update

	The Fund
One month	-0.7%
Six months	-1.1%
Since launch	-1.1%
Annualized return <sup>^</sup>	N/A
Annualized volatility <sup>^</sup>	N/A

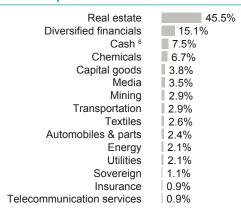
#### Dividend information - Class MDis 1

Classes <sup>2</sup>	Dividend amount / unit	Annualized yield <sup>3</sup>	Ex-dividend date
Class A MDis USD Unhedged	0.0457	5.7%	31-10-2018
Class A MDis AUD Hedged	0.0456	5.7%	31-10-2018
Class A MDis CAD Hedged	0.0429	5.4%	31-10-2018
Class A MDis HKD Unhedged	0.0457	5.7%	31-10-2018
Class A MDis NZD Hedged	0.0461	5.8%	31-10-2018
Class A MDis RMB Hedged	0.0582	7.3%	31-10-2018
Class A MDis RMB Unhedged	0.0465	5.2%	31-10-2018

## Top 5 securities holdings

Name	Sector <sup>4</sup>	Country	%
China National Chemical Corp 4.125% 03/14/2021	Chemicals	China	3.9
Bocom Leasing Intl Finance 3.5% 01/25/2021	Diversified financials	China	3.8
Metallurgical Corp of China 2.95% 05/31/2020	Capital goods	China	3.8
Nan Hai Corp 3% 05/25/2020	Media	China	3.5
China Jinmao Hldg Group 6.75% 04/15/2021	Real estate	China	3.0

# Sector exposure 4, 5



Average duration	2.0 years		
Yield to worst 7	8.3%		
Number of bond issuers	39		

## Geographical exposure 5

China		80.4%
Cash <sup>6</sup>	7.5%	
Korea	7.4%	
Hong Kong	4.7%	

# The Fund - Monthly performance from 9 Apr 2018 to 31 Oct 2018

Year	Jan	Feb	Mar	Apr	May	Jun	Jul	Aug	Sep	Oct	Nov	Dec	Annual
2018	N/A	N/A	N/A	+0.0%	-0.4%	-0.9%	+0.3%	+0.5%	+0.1%	-0.7%			-1.1%

<sup>^</sup> Annualized return and volatility are calculated from inception. Volatility is a measure of the theoretical risk in terms of standard deviation; in general, the lower the number, the less risky the investment, and vice versa.





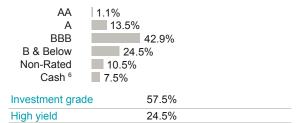
## **NAVs & Codes**

Classes <sup>2</sup>	NAV	ISIN	Bloomberg
Class A Acc USD Unhedged	9.89	HK0000402450	VPATAUU HK
Class A Acc HKD Unhedged	9.89	HK0000402351	VPATANU HK
Class A MDis USD Unhedged	9.62	HK0000402468	VPATAUM HK
Class A MDis AUD Hedged	9.59	HK0000402328	VPATAAH HK
Class A MDis CAD Hedged	9.55	HK0000402344	VPATACM HK
Class A MDis HKD Unhedged	9.61	HK0000402369	VPATAHU HK
Class A MDis NZD Hedged	9.51	HK0000402385	VPATANH HK
Class A MDis RMB Hedged	9.55	HK0000402401	VPATAHM HK
Class A MDis RMB Unhedged	10.64	HK0000402427	VPATARM HK

## **Currency breakdown**



# **Credit ratings**



#### **Fund facts**

Launch date:

Value Partners Hong Kong Limited Manager: Base currency:

**US** dollars

HSBC Institutional Trust Services (Asia) Limited Trustee:

9 April 2018

Class A Acc USD Unhedged Class A Acc HKD Unhedged Class A MDis USD Unhedged Class A MDis AUD Hedged Class A MDis CAD Hedged Class A MDis HKD Unhedged Class A MDis NZD Hedged Class A MDis RMB Hedged Class A MDis RMB Unhedged

Dividend policy 1: MDis - Aim at Monthly distribution,

subject to Manager's discretion

#### Fee structure

	Class A
Minimum subscription	USD10,000 or equivalent
Minimum subsequent subscription	USD5,000 or equivalent
Subscription fee	Up to 5%
Redemption fee	Nil
Management fee	1.25% p.a.
Performance fee	N/A
Dealing day	Daily

### Senior investment staff

Chairman & Co-Chief Investment Officer: Cheah Cheng Hye Deputy Chairman & Co-Chief Investment Officer: Louis So

Deputy Chief Investment Officer: Renee Hung Senior Investment Director: Norman Ho, CFA

Fixed income investment team:

Chief Investment Officer, Fixed Income: Gordon Ip, CFA Senior Fund Managers: Elaine Hu; Jason Yan, CFA, ACCA

Fund Manager: Edwin Kam, CFA

# Recent awards on fixed income capabilities



2017 Asian G3 Bonds Top Investment House 8 Value Partners - Ranked Number 1 in Hedge Fund category

~ The Asset Benchmark Research Awards 2017

Best Fixed Income Fund -Value Partners Greater China High Yield Income Fund 9 ~ HFM Asia Performance Awards 2017

Fund Manager of the Year – Long-only Fixed Income (Highly Commended) <sup>10</sup> Value Partners' Chief Investment Officer, Fixed Income - Gordon Ip

The Asset, Triple A, Asset Servicing, Investor and Fund Management Awards 2017

Source: HSBC Institutional Trust Services (Asia) Limited and Bloomberg, data as at the last valuation date of the month as stated above, unless stated otherwise. Performance is calculated on NAV to NAV in base currency with dividend reinvested and net of fees. All indices are for reference only.

1. The manager intends to declare and pay monthly dividends equal to all or substantially all of the net income attributable to each of the Distribution Classes. However, there is neither a guarantee that such dividends will be made nor will there be a target level of dividend payout. No dividends will be paid with respect to the Accumulation Classes. Distribution may be paid from capital of the Fund. Insectors should note that where the payment of distributions are paid out of capital, this represents and amounts to a return or withdrawal of part of the amount that have been originally invested or capital gains attributable to that and may result in an immediate decrease in the value of units. Please refer to the Explanatory Memorandum for further details including the distribution policy. 2. Each hedged share class will hedge the Fund's base currency of denomination on a best efforts basis. However, the volatility of the hedged classes measured in the Fund's base currency may be higher than that of the equivalent class denominated in the Fund's base currency. The AUD/CAD/NZD/RMB/SGD Hedged Classes are not recommended for investors whose base currency of investment is not in the aforesaid currencies. 3. Annualized yield of Michol Class is calculated as follows: (Latest dividend amount/NAV as at ex-dividend date) x 12. Investors should note that yield figures are estimated and for reference only and do not represent the performance of the Fund, and that there is no guarantee as to the actual frequency and/or amount of dividend payments.

4. Classification is based on Global Industry Classification Standard (GICS). 5. Exposure refers to net exposure (long exposure minus short exposure), Due to rounding, percentages show