Value Partners Fund Series Value Partners All China Bond Fund



NAV per unit : Class A USD Unhedged Acc - USD11.12

Fund size : USD21.1 million





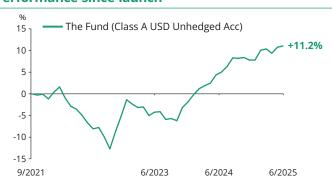
June 2025

- Value Partners All China Bond Fund (the "Fund") primarily invests in fixed income securities issued by any central and/or local governments. government agencies, supra-nationals, banks or companies which are domiciled in the People's Republic of China ("PRC") or which exercise the predominant part of their business or economic activities in the PRC.
- The Fund is subject to concentration risk and emerging market risk as a result of the concentration of its investments in the PRC markets. The Fund may be more volatile than a broadly based fund as it is more susceptible to fluctuation in value resulting from adverse economic or political conditions in the PRC markets.
- The Fund may also invest in PRC interbank bond market and is therefore subject to regulatory risks and various risks such as volatility risk, liquidity risk, settlement and counterparty risk. The relevant rules and regulations on investment in the PRC interbank bond market are subject to change and may adversely impact the Fund.
- The Fund may invest in securities which may be unrated or below investment grade and financial derivative instruments. The Fund is therefore exposed to additional risks, including volatility risk, valuation risk, leverage risk, liquidity risk, correlation risk, counterparty/credit risk, over-the-counter transaction risk and settlement risk.
- In respect of the distribution units for the Fund, the Manager currently intends to make monthly dividend distribution. However, the distribution rate is not guaranteed. Distribution yield is not indicative of the return of the Fund. Distribution may be paid from capital of the Fund. Distribution may be paid from capital of the Fund. Investors should note that where the payment of distributions are paid out of capital, this represents and amounts to a return or withdrawal of part of the amount you originally invested or capital gains attributable to that and may result in an immediate decrease of the net asset value per unit of the Fund.
- You should not make investment decision on the basis of this marketing material alone. Please read the explanatory memorandum for details and risk factors.

Investment objective

The Fund aims is to provide capital appreciation by investing primarily in fixed income securities issued by any central and/or local governments, government agencies, supra-nationals, banks or companies which are domiciled in the People's Republic of China ("PRC"), or which exercise the predominant part of their business or economic activities in the PRC

Performance since launch



Performance update

(Class A USD Unhedged Acc)
+3.1%
+0.3%
+5.8%
+19.3%
+11.2%
+2.8%

The Fund

NAVs & Codes

Classes ¹	NAV	ISIN	Bloomberg
Class A AUD Hedged MDis	8.76	HK0000770609	VAACAUD HK
Class A GBP Hedged MDis	8.64	HK0000770682	VAACAGB HK
Class A HKD Unhedged Acc	11.22	HK0000770690	VAACAHK HK
Class A HKD Unhedged MDis	8.95	HK0000770708	VAACBAU HK
Class A RMB (CNH) Hedged MDis	8.67	HK0000770740	VAACARH HK
Class A USD Unhedged Acc	11.12	HK0000770799	VAACUSD HK
Class A USD Unhedged MDis	8.87	HK0000770807	VAACAUS HK

Dividend information - Class MDis ²

(Aims to pay dividend on monthly basis. Dividend is not guaranteed. Dividend may be paid out of capital. Please refer to risk disclosure information in the above.)

			•
Classes ¹	Dividend amount / unit		Ex-dividend date
Class A AUD Hedged MDis	0.0499	6.8%	30-6-2025
Class A GBP Hedged MDis	0.0567	7.9%	30-6-2025
Class A HKD Unhedged MDis	0.0581	7.8%	30-6-2025
Class A RMB (CNH) Hedged MDis	0.0429	5.9%	30-6-2025
Class A USD Unhedged MDis	0.0578	7.8%	30-6-2025

Top holdings ³

Name	Sector ⁴	Country / region	%
China Oil & Gas Group Ltd 4.7% 06/30/2026	Utilities	China/Hong Kong	3.3
China Government Bond 2.75% 02/17/2032	Sovereign	China/Hong Kong	2.8
Melco Resorts Finance Ltd 5.75% 07/21/2028	Consumer services	China/Hong Kong	2.8
Lenovo Group Ltd 6.536% 07/27/2032	Technology, hardware & equipment	China/Hong Kong	2.5
Meiji Yasuda Life Insurance Co 5.8% 09/11/2054	Insurance	Japan	2.3

Portfolio characteristics

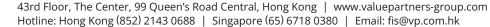
	The Fund (Class A USD Unhedged Acc)
Annualized volatility (3 years) 5	6.0%
Weighted modified duration ⁶	2.4 years
Yield to worst 7	7.4%
Number of bond issuers	58

The Fund - Class A USD Unhedged Acc: Monthly performance

Year	Jan	Feb	Mar	Apr	May	Jun	Jul	Aug	Sep	Oct	Nov	Dec	Annual
2021	N/A	-0.3%	+0.2%	-1.1%	+1.6%	+0.4%							
2022	+1.2%	-2.6%	-1.9%	-0.7%	-1.5%	-1.9%	-1.5%	+0.3%	-2.4%	-3.1%	+4.6%	+4.0%	-5.7%
2023	+4.1%	-1.0%	-0.8%	+0.1%	-2.1%	+0.8%	+0.1%	-1.9%	+0.2%	-0.5%	+3.3%	+1.3%	+3.6%
2024	+1.7%	+1.4%	+0.7%	+0.6%	+1.9%	+0.7%	+1.2%	+0.7%	+1.2%	-0.1%	+0.2%	-0.6%	+10.0%
2025 (YTD)	+0.0%	+2.1%	+0.3%	-0.9%	+1.3%	+0.3%							+3.1%

The Fund is one of the eligible collective investment schemes for the purpose of the New Capital Investment Entrant Scheme (New CIES) in Hong Kong with effect from 1 March 2024. Annualized return is calculated from inception based on published NAV.

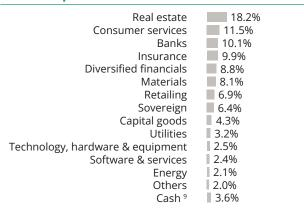




Geographical exposure 8



Sector exposure 4,8



Credit ratings 10



Currency breakdown

USD		97.6%
EUR	2.1%	
CNY	0.3%	

Fund facts

Manager & RQFII holder: Value Partners Hong Kong Limited

Base currency:

HSBC Institutional Trust Services (Asia) Limited Trustee: Custodian: The Hongkong and Shanghai Banking Corporation

HSBC Bank (China) Company Limited PRC Custodian:

7 Sep 2021 Launch date:

- Class A AUD Hedged MDis Class A GBP Hedged MDisClass A HKD Unhedged Acc - Class A HKD Unhedged MDis - Class A RMB (CNH) Hedged MDis - Class A USD Unhedged Acc - Class A USD Unhedged Mdis

Dealing frequency: Daily

Fee structure & Subscription information

	Class A
Minimum subscription	USD10,000 or equivalent
Minimum subsequent subscription	USD5,000 or equivalent
Subscription fee	Up to 5%
Redemption fee	Nil
Management fee	1.25% p.a.
Performance fee	N/A

Senior investment staff

Senior Investment Director: Norman Ho, CFA

Fixed income investment team:

Chief Investment Officer, Fixed Income: Gordon Ip, CFA

Head of Credit Research & Strategy: Anna Ho

Senior Fund Manager: Danielle Li

Key fixed income awards



Top Investment House in G3 Bonds (Asset Managers category) 1

- The Asset Benchmark Research Awards 2024



Best Fund Provider - High Yield Bond 13

- Asian Private Banker Asset Management Awards for Excellence 2021

Top Investment House in Asian G3 Bonds (Asset Managers category) 14

The Asset Benchmark Research Awards 2020

CIO of the Year in Asia (Fixed Income) 15 CIO of the Year (Fixed Income, Hong Kong) 15 Winner: Mr. Gordon IP
~ Insight & Mandate, Professional Investment Awards 2020

Source: HSBC Institutional Trust Services (Asia) Limited and Bloomberg, data as at the last valuation date of the month as stated above, unless stated otherwise. Performance is calculated on NAV to NAV in base currency with dividend reinvested and net of fees. Our portfolio disclosure policy can be obtained from the Investment Manager upon request to email fix@up.com.hk.

*© Morningstar 2025. All Rights Reserved. The information contained herein: (1) is proprietary to Morningstar andror its content providers are responsible for any damped can be content providers are responsible for any damped can be content providers are responsible for any damped can be content providers are responsible for any damped can be continued to the funds base currency of denomination on a best efforts basis. However, the volability of the hedged classes measured in the Fund's base currency, who he higher than that of the equivalent class denominated in the Fund's base currency. The hedged classes may be suitable for investors who wish to reduce the impact of changes in exchange rates between their local currency and the Fund's base currency. The hedged classes may be suitable for investors who wish to reduce the impact of changes in exchange rates between their local currency and the Fund's base currency. The hedged classes may be suitable for investors who wish to reduce the impact of changes in exchange rates between their local currency and the Fund's performance of return or yield. Positive distribution yield does not imply positive return determined by the manager. The payment of distributions should not be confused with the Fund's performance, rate of return or yield. Positive distribution by positive return. Annualized yield of MDis Class is calculated as follows: (Latest dividend amount/NAV as at ex-dividend date) x 12. Please refer to the offering document further details including the distribution policy. 3. Only debt securities including convertible bonds are stated in the top holdings tobal. 4. Classification is baged on