Value Partners **China Greenchip Fund Limited**

NAV per share: Class A HKD - HKD69.86 | Class A2 HKD QDis - HKD10.72 : USD81.5 million (HKD634.2 million) Fund size





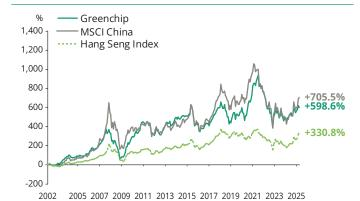
March 2025

- Value Partners China Greenchip Fund Limited (The "Fund") invests primarily in companies established in Greater China or which derive a majority of their revenue from business related to Greater China.
- The Fund invests in China, China-related companies and medium or small capitalization companies and is therefore subject to emerging market and concentration risks. The value of the Fund can be extremely volatile and could go down substantially within a short period of time. It is possible that the entire value of your investment could be lost.
- The Fund may also invest in derivatives which can involve material risks, e.g. counterparty default risk, insolvency or liquidity risk, and may expose the Fund to significant losses.
- In respect of the distribution shares for the Fund, the Manager currently intends to make quarterly dividend distribution. However, the distribution rate is not guaranteed. Distribution yield is not indicative of the return of the Fund. Distribution may be paid from capital of the Fund. Investors should note that where the payment of distributions are paid out of capital, this represents and amounts to a return or withdrawal of part of the amount you originally invested or capital gain's attributable to that and may result in an immediate decrease in the value of shares.
- You should not make investment decision on the basis of this material alone. Please read the explanatory memorandum for details and risk factors.

Investment objective

The Fund aims to achieve medium-term capital growth by means of investing in companies established in Greater China or which derive a majority of their revenue from business related to Greater China, whether in the form of direct investment in, or trade with, Greater China. This includes companies incorporated and/or listed outside Greater China.

Performance since launch



Performance update

	Class A HKD	Class A2 HKD QDis	MSCI China Index (Total Net Return) ²	Hang Seng Index ¹
Year-to-date	+5.1%	+5.2%	+15.2%	+16.1%
One month	-3.0%	-3.1%	+2.0%	+1.1%
One year	+17.1%	+17.1%	+39.6%	+46.4%
Three years	-2.8%	-2.7%	+10.3%	+18.5%
Five years	+23.8%	+23.1%	+7.9%	+16.8%
Total return since launch	+598.6%#	+31.8%	+705.5%	+330.8%
Annualized return since launch ^	+8.8%#	+2.4%	+9.5%	+6.6%

NAVs & codes

Classes ³	NAV	ISIN	Bloomberg
Class A HKD	69.86	KYG9317M1033	VPCHIGC KY
Class A USD	11.50	KYG9317M1603	VPCHAUS KY
Class A AUD Hedged	10.45	KYG9317M1371	VPCHAAH KY
Class A CAD Hedged	10.72	KYG9317M1454	VPCHACH KY
Class A NZD Hedged	10.82	KYG9317M1520	VPCHANH KY
Class A2 HKD QDis	10.72	KYG9317M1116	VPCA2QD KY

Dividend information - Class A2 QDis 4

Ex-dividend date	Ex-dividend date NAV (HKD)	Dividend per unit (HKD)	Annualized yield
31-3-2025	10.72	0.0607	2.3%
31-12-2024	10.25	0.0607	2.4%
30-9-2024	10.74	0.0607	2.3%
28-6-2024	10.05	0.0607	2.4%
28-3-2024	9.37	0.0607	2.6%

The Fund - Class A HKD: Monthly performance

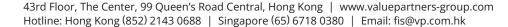
				•									
Year	Jan	Feb	Mar	Apr	May	Jun	Jul	Aug	Sep	Oct	Nov	Dec	Annual
2016	-14.3%	-1.7%	+7.8%	+0.4%	-0.9%	+0.6%	+5.1%	+3.8%	+2.2%	-1.2%	+0.6%	-4.5%	-4.0%
2017	+6.2%	+1.7%	+4.0%	+2.8%	+4.5%	+2.0%	+1.5%	+4.2%	+2.7%	+2.5%	-0.3%	+1.3%	+38.4%
2018	+7.6%	-4.8%	-4.3%	+0.1%	+5.6%	-7.5%	-2.8%	-7.9%	-0.7%	-12.0%	+5.6%	-3.2%	-23.4%
2019	+8.3%	+6.6%	+3.6%	-0.1%	-10.7%	+9.1%	+0.1%	-2.5%	+0.4%	+5.8%	+0.3%	+6.6%	+29.1%
2020	-7.4%	-1.4%	-11.2%	+8.3%	+0.6%	+8.9%	+10.1%	+4.3%	-1.6%	+3.3%	+6.2%	+11.3%	+32.6%
2021	+3.0%	+0.1%	-2.3%	+5.0%	+2.9%	+3.0%	-11.4%	+3.1%	-3.0%	-0.7%	-5.2%	-0.3%	-6.6%
2022	-4.7%	-4.4%	-8.6%	-4.6%	+1.2%	-1.7%	-6.6%	+1.2%	-13.4%	-13.2%	+24.8%	+3.4%	-27.5%
2023	+11.7%	-8.1%	+2.9%	-4.1%	-6.6%	+3.0%	+7.1%	-5.7%	-3.3%	-5.8%	+4.5%	+0.3%	-6.1%
2024	-6.0%	+6.7%	+1.2%	+3.6%	+2.2%	+2.1%	-4.7%	+1.2%	+11.4%	-3.0%	-3.8%	+2.9%	+13.0%
2025 (YTD)	+2.1%	+6.2%	-3.0%										+5.1%

The Fund is one of the eligible collective investment schemes for the purpose of the New Capital Investment Entrant Scheme (New CIES) in Hong Kong with effect from 1 March 2024.

Annualized return is calculated from inception based on published NAV.

Refers to chain link return of Class N & Class A HKD, Class N since inception (7 Sep 2002) to 17 Dec 2020 and Class A since 18 Dec 2020. Class N was firstly launched in 2002 & closed for subscription from 26 Mar 2007. Class A was launched on 27 Mar 2007 with the same NAV of Class N. Therefore Classes A & N have the same NAV since 27 Mar 2007. Class N was fully redeemed on 17 Dec 2020 and NAV was no longer available. Hence Class A is now the representative share class after 17 Dec 2020. For Class A, return since launch i.e. 27 Mar 2007 return and annualized return are +97.6% and +3.9% respectively.





Top holdings (as at 28 Feb 2025)

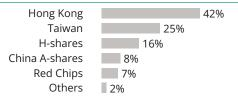
1 0 1	•	
Name	Industry 5	%
Tencent Holdings Ltd	Media & entertainment	9.4
Taiwan Semiconductor Manufacturing Co Ltd	Semiconductors & semiconductor equipment	8.4
Xiaomi Corp	Technology, hardware & equipment	7.5
Meituan	Consumer services	6.4
Alibaba Group Holding Ltd	Retailing	4.6
AIA Group Ltd	Insurance	4.1
China Construction Bank Corp	Banks	3.8
Trip.com Group Ltd	Consumer services	3.6
China Merchants Bank Co Ltd	Banks	3.1
Ping An Insurance (Group) Co of China Ltd	Insurance	3.0

These securities constitute 54% of the Fund.

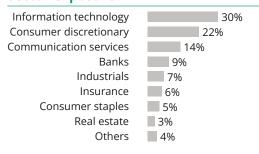
Portfolio characteristics

As at 31 Mar 2025				
Price/earnings ratio	11.	11.9 times		
Price/book ratio	1.6	1.6 times		
Portfolio yield			3	3.0%
	Class A HKD	Class A2 HKD QDis	MSCI China Index (Total Net Return) ²	Hang Seng Index ¹
Annualized volatility (3 years) ⁶	25.0%	24.9%	32.5%	28.8%

Geographical exposure by listing ⁷



Sector exposure 5,7



Fund facts

Manager: Value Partners Limited Base currency:

HSBC Trustee (Cayman) Limited Administrator:

Custodian: HSBC Institutional Trust Services (Asia) Limited Launch date:

8 Apr 2002 (Closed) - Class N HKD 27 Mar 2007

- Class A HKD 22 Jul 2013 - Class A2 HKD QDis

26 May 2014 Class A AUD Hedged/CAD Hedged/NZD

Hedged/USD

Dealing frequency: Daily

Fee structure & Subscription information

HKD80,000 or equivalent ⁸
HKD40,000 or equivalent ⁸
Up to 5%
1.5% p.a.
15% of profit (High-on-high principle)
Nil

Senior investment staff

Chief Investment Officer: Louis So

Deputy Chief Investment Officer, Equities: Yu Chen Jun Senior Investment Directors: Norman Ho, CFA; Renee Hung Chief Investment Officer, Multi Assets: Kelly Chung, CFA Investment Directors: Lillian Cao; Luo Jing, CFA; Michelle Yu, CFA

Fund Managers: Wei Ming Ang, CFA; Van Liu

Key corporate awards



Asia ex-Japan Equity House: Best-in-Class ¹⁰ Greater China Equity House: Outstanding Achiever ¹⁰ ~ Benchmark Fund of the Year Awards 2018, Hong Kong

Offshore China Equity (10-year) 11 ~ Insight & Mandate, Professional Investment Awards 2018

Scan QR code for fund documents¹²



Source: Value Partners, HSBC Institutional Trust Services (Asia) Limited, FactSet and Bloomberg, data as at the last valuation date of the month as stated above, unless stoted otherwise. Performance is calculated on NAV to NAV in base currency with dividend reinvested and net of fees. All indices are for reference only Our portfolio disclosure policy can be obtained from the Investment Manager upon request to email fis@vp.com.hk.

** © Morningstar 2025. All Rights Reserved. The Information contained herein: (1) is proprietary to Morningstar and/or its content providers; (2) may not be copied or distributed; and (3) is not warranted to be accurate, complete or timely. Neither Morningstar nor its content providers are responsible for any damages or losses arising from any use of this information. 1. Hang Seng Index (Price Return) does not take into account of which index (Price Return) does not take into account of which index (Price Return) does not take into account of which index (Price Return) does not take into account of which index (Price Return) does not take into account of which index (Price Return) does not take into account of which index (Price Return) does not take into account of which index into a common of which index (Price Return) does not take into account of which index into a common of which index into a common of which index (Price Return) does not take into account of which index into a common of which index in the proper which index in the proper which index in the proper which index index in the proper which index in the proper whic

For Singapore investors: The Fund is registered as a restricted foreign scheme in Singapore and will only be distributed to (i) institutional investors and (ii) accredited investors and certain other persons in Singapore in accordance with section 304 and 305 of the Securities and Futures Act. Value Partners Asset Management Singapore Pte Ltd, Singapore Company Registration No. 200808225G. This advertisement has not been reviewed by the Monetary Authority of Singapore.