# Value Partners **China Greenchip Fund Limited**



NAV per share: Class A HKD - HKD86.30 | Class A2 HKD QDis - HKD14.31

: USD222.2 million (HKD1,732.5 million)

CIES Eligible<sup>△</sup>

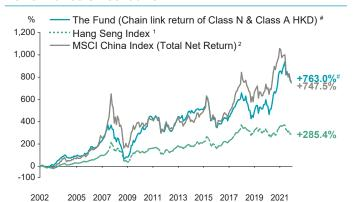
December 2021

- · Value Partners China Greenchip Fund Limited (The "Fund") invests primarily in companies established in Greater China or which derive a majority of their revenue from business related to Greater China.
- The Fund invests in China, China-related companies and medium or small capitalization companies and is therefore subject to emerging market and concentration risks. The value of the Fund can be extremely volatile and could go down substantially within a short period of time. It is possible that the entire value of your investment could be lost.
- The Fund may also invest in derivatives which can involve material risks, e.g. counterparty default risk, insolvency or liquidity risk, and may expose the Fund to significant losses.
- In respect of the distribution shares for the Fund, the Manager currently intends to make quarterly dividend distribution. However, the distribution rate is not guaranteed. Distribution yield is not indicative of the return of the Fund. Distribution may be paid from capital of the Fund. Investors should note that where the payment of distributions are paid out of capital, this represents and amounts to a return or withdrawal of part of the amount you originally invested or capital gains attributable to that and may result in an immediate decrease in the value of shares.
- You should not make investment decision on the basis of this material alone. Please read the explanatory memorandum for details and risk factors.

#### Investment objective

The Fund aims to achieve medium-term capital growth by means of investing in companies established in Greater China or which derive a majority of their revenue from business related to Greater China, whether in the form of direct investment in, or trade with, Greater China. This includes companies incorporated and/or listed outside Greater China.

#### Performance since launch



# **NAVs & codes**

Classes <sup>3</sup>	NAV	ISIN	Bloomberg
Class A HKD	86.30	KYG9317M1033	VPCHIGC KY
Class A USD	14.17	KYG9317M1603	VPCHAUS KY
Class A AUD Hedged	13.75	KYG9317M1371	VPCHAAH KY
Class A CAD Hedged	13.61	KYG9317M1454	VPCHACH KY
Class A NZD Hedged	13.64	KYG9317M1520	VPCHANH KY
Class A2 HKD QDis	14.31	KYG9317M1116	VPCA2QD KY

## Dividend information - Class A2 QDis 4

Ex-dividend date	Ex-dividend date NAV (HKD)	Dividend per unit 5 (HKD)	Annualized yield <sup>6</sup>
31-12-2021	14.31	0.0607	1.7%
30-9-2021	15.30	0.0607	1.6%
30-6-2021	17.35	0.0607	1.4%
31-3-2021	15.63	0.0607	1.6%
31-12-2020	15.57	0.0607	1.6%

# Performance update

	Class A HKD	Class A2 HKD QDis	MSCI China Index (Total Net Return) <sup>2</sup>	Hang Seng Index <sup>1</sup>
Year-to-date	-6.6%	-6.7%	-21.3%	-11.8%
One month	-0.3%	-0.3%	-3.1%	-0.3%
One year	-6.6%	-6.7%	-21.3%	-11.8%
Three years	+59.9%	+59.1%	+24.6%	-0.6%
Five years	+69.6%	+68.4%	+57.3%	+25.6%
Total return since launch	+763.0%#	+62.8%	+747.5%	+285.4%
Annualized return since launch ^	+11.5%#	+5.9%	+11 4%	+7 1%

## The Fund – Class A HKD: Monthly performance from 1 Jan 2012 to 31 Dec 2021

				<i>,</i>									
Year	Jan	Feb	Mar	Apr	May	Jun	Jul	Aug	Sep	Oct	Nov	Dec	Annual
2012	+6.0%	+10.5%	-3.9%	-2.4%	-4.6%	-3.2%	-0.5%	+3.7%	+6.3%	+3.1%	+4.9%	+3.7%	+24.8%
2013	+6.4%	+0.0%	-2.2%	+1.2%	+3.3%	-8.9%	+1.8%	+1.7%	+3.0%	+4.8%	+4.5%	+0.7%	+16.5%
2014	-3.0%	+4.0%	-2.6%	-1.2%	+1.9%	+2.9%	+1.1%	+0.6%	-1.8%	+0.6%	+0.6%	-0.4%	+2.4%
2015	+0.4%	+2.9%	+2.0%	+12.6%	-1.4%	-6.2%	-11.7%	-13.9%	+1.5%	+5.0%	-3.8%	+1.7%	-13.0%
2016	-14.3%	-1.7%	+7.8%	+0.4%	-0.9%	+0.6%	+5.1%	+3.8%	+2.2%	-1.2%	+0.6%	-4.5%	-4.0%
2017	+6.2%	+1.7%	+4.0%	+2.8%	+4.5%	+2.0%	+1.5%	+4.2%	+2.7%	+2.5%	-0.3%	+1.3%	+38.4%
2018	+7.6%	-4.8%	-4.3%	+0.1%	+5.6%	-7.5%	-2.8%	-7.9%	-0.7%	-12.0%	+5.6%	-3.2%	-23.4%
2019	+8.3%	+6.6%	+3.6%	-0.1%	-10.7%	+9.1%	+0.1%	-2.5%	+0.4%	+5.8%	+0.3%	+6.6%	+29.1%
2020	-7.4%	-1.4%	-11.2%	+8.3%	+0.6%	+8.9%	+10.1%	+4.3%	-1.6%	+3.3%	+6.2%	+11.3%	+32.6%
2021	+3.0%	+0.1%	-2.3%	+5.0%	+2.9%	+3.0%	-11.4%	+3.1%	-3.0%	-0.7%	-5.2%	-0.3%	-6.6%

Value Partners China Greenchip Fund Limited is one of the eligible collective investment schemes for the purpose of the Hong Kong Capital Investment Entrant Scheme (CIES). The CIES was suspended by the Hong Kong Government with effect from 15 Jan 2015 until further notice.

Annualized return is calculated from inception based on published NAV.

Refers to chain link return of Class N & Class A HKD, Class N since inception (7 Sep 2002) to 17 Dec 2020 and Class A since 18 Dec 2020. Class N was firstly launched in 2002 & closed for subscription from 26 Mar 2007. Class A was launched on 27 Mar 2007 with the same NAV of Class N. Therefore Classes A & N have the same NAV since 27 Mar 2007. Class N was fully redeemed on 17 Dec 2020 and NAV was no longer available. Hence Class A is now the representative share class after 17 Dec 2020. For Class A, return since launch i.e. 27 Mar 2007 return and annualized return are +144.1% and +6.2% respectively.

#### Top holdings (as at 30 Nov 2021)

Name	Industry 7	%
Techtronic Industries Co Ltd	Capital goods	6.8
Meituan	Retailing	5.9
Tencent Holdings Ltd	Media & entertainment	5.8
Chinasoft International Ltd	Software & services	4.8
China Merchants Bank Co Ltd	Banks	4.3
Kingboard Laminates Holdings Ltd	Technology, hardware & equipment	4.3
ANTA Sports Products Ltd	Consumer durables & apparel	3.6
China Mobile Ltd	Telecom services	3.5
Goertek Inc	Technology, hardware & equipment	3.1
Jinke Smart Services Group Co Ltd	Real estate	3.1

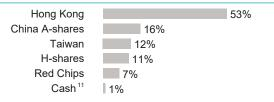
These securities constitute 45% of the Fund

#### Portfolio characteristics

As at 31 Dec 2021 8		
Price/earnings ratio		12.2 times
Price/book ratio		2.1 times
Portfolio yield		2.7%
	Class A HKD	MSCI China Index Hang Seng (Total Net Index 1 Return) 2

20.2%

# Geographical exposure by listing 10



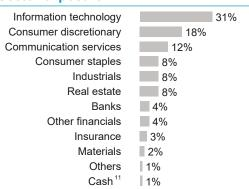
20.1%

20.2%

17.9%

# Sector exposure 7, 10

Annualized volatility (3 years) 9



#### **Fund facts**

Manager: Value Partners Limited

Base currency: HKD

HSBC Trustee (Cayman) Limited Administrator:

Custodian: HSBC Institutional Trust Services (Asia) Limited Class N HKD - 8 Apr 2002 (Closed) Launch date:

Class A HKD - 27 Mar 2007 Class A2 HKD QDis - 22 Jul 2013

Class A AUD Hedged/CAD Hedged/NZD Hedged/

USD - 26 May 2014

Class A2 QDis - aim at quarterly distribution, subject Dividend policy 4:

to Manager's discretion

### Fee structure

Minimum subscription	HKD80,000 or equivalent 12
Minimum subsequent subscription	HKD40,000 or equivalent 12
Subscription fee	Up to 5%
Management fee	1.5% p.a.
Performance fee 13	15% of profit (High-on-high principle)
Redemption fee	Nil
Dealing day	Daily

#### Senior investment staff

#### Co-Chairmen & Co-Chief Investment Officers:

Cheah Cheng Hye; Louis So

Senior Investment Directors: Norman Ho, CFA; Renee Hung Investment Directors: Chung Man Wing; Yu Chen Jun; Michelle Yu, CFA Senior Fund Managers: Lillian Cao; Anthony Chan, CFA; Kelly Chung, CFA; Doris Ho; Glenda Hsia; Amy Lee, CFA, CAIA; Luo Jing, CFA; Frank Tsui

#### **Key corporate awards**



Asia ex-Japan Equity House: Best-in-Class 14 Greater China Equity House: Outstanding Achiever 14 
~ Benchmark Fund of the Year Awards 2018, Hong Kong

Offshore China Equity (10-year) 15 ~ Insight & Mandate, Professional Investment Awards 2018

Scan QR code for fund documents<sup>16</sup>



Source: HSBC Institutional Trust Services (Asia) Limited and Bloomberg, data as at the last valuation date of the month as stated above, unless stated otherwise. Performance is calculated on NAY in base currency with dividend reinvested and net of fees. All indices are for reference only Our portfolio disclosure policy can be obtained from the Investment Manager upon request to email fis@yp.com.hk.

1. Hang Seng Index refers to Hang Seng Index (Price Return) up to 31 Dec 2004, thereafter it is the Hang Seng Index (Total Return). Hang Seng Index (Price Return) does not take into account reinvestment of dividends 2. MSCI China Index (Total Net Return) since fund inception to present which takes into account of dividend reinvestment after deduction of withholding tax. 3. Each hedged share class will hedge the Fund's base currency be informed to the equivalent class denominated in the Fund's base currency. The hedged classes may be suitable for investors who wish to reduce the impact of changes in exchange rates between their local currency and the Fund's base currency. The hedged classes may be suitable for investors who wish to reduce the impact of changes in exchange rates between their local currency and the Fund's base currency. The hedged classes may be suitable for investors who wish to reduce the impact of changes in exchange rates between their local currency and the Fund's base currency. The hedged classes may be suitable for investors who wish to reduce the impact of changes in exchange rates between their local currency and the Fund's base currency. The hedged classes may be suitable for investors who wish to reduce the impact of changes in exchange rates between their local currency and the Fund's base currency of the hedged classes may be suitable for investors and the fund and the fu

For Singapore investors: The Fund is registered as a restricted foreign scheme in Singapore and will only be distributed to (i) institutional investors and (ii) accredited investors and certain other persons in Singapore in accordance with section 304 and 305 of the Securities and Futures Act. Value Partners Asset Management Singapore Pte Ltd, Singapore Company Registration No. 200808225G. This advertisement has not been reviewed by the Monetary Authority of Singapore.