Value Partners **China Greenchip Fund Limited**





NAV per share: Class A - HKD65.54 | Class A2 QDis - HKD11.63

: USD262.9 million (HKD2,063.2 million)





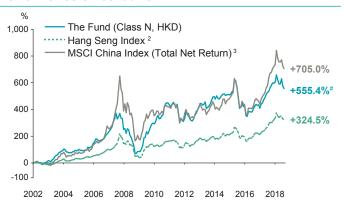
July 2018

- · Value Partners China Greenchip Fund Limited (The "Fund") invests primarily in companies established in Greater China or which derive a majority of their revenue from business related to Greater China.
- The Fund invests in China, China-related companies and medium or small capitalization companies and is therefore subject to emerging market and concentration risks. The value of the Fund can be extremely volatile and could go down substantially within a short period of time. It is possible that the entire value of your investment could be lost.
- The Fund may also invest in derivatives which can involve material risks, e.g. counterparty default risk, insolvency or liquidity risk, and may expose the Fund to significant losses.
- In respect of the distribution shares for the Fund, the Manager currently intends to make quarterly dividend distribution. However, the distribution rate is not guaranteed. Distribution yield is not indicative of the return of the Fund. Distribution may be paid from capital of the Fund. Investors should note that where the payment of distributions are paid out of capital, this represents and amounts to a return or withdrawal of part of the amount you originally invested or capital gains attributable to that and may result in an immediate decrease in the value of shares.
- You should not make investment decision on the basis of this material alone. Please read the explanatory memorandum for details and risk factors.

Investment objective

The Fund aims to achieve medium-term capital growth by means of investing in companies established in Greater China or which derive a majority of their revenue from business related to Greater China, whether in the form of direct investment in, or trade with, Greater China. This includes companies incorporated and/or listed outside Greater China.

Performance since launch



Performance update

	Class A HKD	Class A2 QDis HKD	MSCI China Index (Total Net Return) ³	Hang Seng Index ²
One month	-2.8%	-2.8%	-2.5%	-0.5%
Year-to-date	-6.9%	-6.8%	-3.8%	-2.1%
One year	+3.1%	+3.0%	+9.1%	+8.6%
Three years	+11.1%	+10.8%	+35.8%	+29.9%
Five years	+27.3%	N/A	+67.8%	+57.3%
Since launch	+555.4%#	+24.3%	+705.0%	+324.5%
Annualized return ^	+12.2%#	+4.4%	+13.6%	+9.3%
Annualized volatility ^	21.3%#	16.8%	24.5%	19.6%

Dividend information - Class A2 QDis 4

Ex-dividend date	Ex-dividend date NAV (HKD)	Dividend per unit 5 (HKD)	Annualized yield ⁶
29-6-2018	11.97	0.0469	1.6%
29-3-2018	12.29	0.0469	1.5%
29-12-2017	12.58	0.0469	1.5%
29-9-2017	12.21	0.0469	1.5%
30-6-2017	11.29	0.0469	1.7%
31-3-2017	10.36	0.0469	1.8%
30-12-2016	9.27	_	_
30-9-2016	9.77	_	_
30-6-2016	8.78	_	_
31-3-2016	8.77	_	_
31-12-2015	9.65	_	_
30-9-2015	9.40	0.0488	2.1%
30-6-2015	12.26	0.0856	2.8%
31-3-2015	11.85	0.0565	1.9%
31-12-2014	11.30	0.0565	2.0%

NAVs & codes

Classes 7	NAV	ISIN	Bloomberg
Class A HKD	65.54	KYG9317M1033	VPCHIGC KY
Class A USD	10.79	KYG9317M1603	VPCHAUS KY
Class A AUD Hedged	11.10	KYG9317M1371	VPCHAAH KY
Class A CAD Hedged	10.79	KYG9317M1454	VPCHACH KY
Class A NZD Hedged	11.45	KYG9317M1520	VPCHANH KY
Class A2 QDis HKD	11.63	KYG9317M1116	VPCA2QD KY

The Fund - Class A HKD: Monthly performance from 1 Jan 2009 to 31 Jul 2018

Year	Jan	Feb	Mar	Apr	May	Jun	Jul	Aug	Sep	Oct	Nov	Dec	Annual
2009	+0.2%	-0.2%	+10.2%	+13.1%	+25.0%	+1.9%	+14.0%	-4.8%	+6.9%	+7.9%	+6.2%	+2.5%	+116.7%
2010	-1.3%	+3.0%	+8.1%	+4.2%	-5.4%	+0.9%	+4.2%	+1.7%	+13.4%	+4.2%	+1.3%	-0.5%	+37.8%
2011	-2.6%	-2.9%	+4.0%	+2.7%	-2.5%	-5.0%	+5.1%	-10.5%	-17.2%	+8.8%	-3.4%	-2.1%	-25.0%
2012	+6.0%	+10.5%	-3.9%	-2.4%	-4.6%	-3.2%	-0.5%	+3.7%	+6.3%	+3.1%	+4.9%	+3.7%	+24.8%
2013	+6.4%	+0.0%	-2.2%	+1.2%	+3.3%	-8.9%	+1.8%	+1.7%	+3.0%	+4.8%	+4.5%	+0.7%	+16.5%
2014	-3.0%	+4.0%	-2.6%	-1.2%	+1.9%	+2.9%	+1.1%	+0.6%	-1.8%	+0.6%	+0.6%	-0.4%	+2.4%
2015	+0.4%	+2.9%	+2.0%	+12.6%	-1.4%	-6.2%	-11.7%	-13.9%	+1.5%	+5.0%	-3.8%	+1.7%	-13.0%
2016	-14.3%	-1.7%	+7.8%	+0.4%	-0.9%	+0.6%	+5.1%	+3.8%	+2.2%	-1.2%	+0.6%	-4.5%	-4.0%
2017	+6.2%	+1.7%	+4.0%	+2.8%	+4.5%	+2.0%	+1.5%	+4.2%	+2.7%	+2.5%	-0.3%	+1.3%	+38.4%
2018 (YTD)	+7.6%	-4.8%	-4.3%	+0.1%	+5.6%	-7.5%	-2.8%						-6.9%

Value Partners China Greenchip Fund Limited is one of the eligible collective investment schemes for the purpose of the Hong Kong Capital Investment Entrant Scheme (CIES). The CIES was suspended by the Hong Kong Government with effect from 15 Jan 2015 until further notice.

Annualized return and volatility are calculated from inception on 8 Apr 2002. Volatility is a measure of the theoretical risk in terms of standard deviation; in general, the lower the number, the less

Investors should note that figures are for Non-Redeemable Class N shares which may differ from those of classes currently available for subscription (namely Class A and Class A2 QDis), due to differences in launch date. For Class A, the since launch return, annualized return and annualized volatility are +85.4%, +5.6% and 23.3% respectively.





risky the investment, and vice versa.

Top 10 securities holdings (as at 29 Jun 2018)

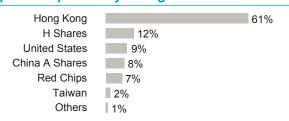
· ·	0 (
Name	Industry 8	%
Alibaba Group Holding Ltd	Software & services	8.1
Tencent Holdings Ltd	Software & services	6.6
China YuHua Education Corporation Ltd	Consumer services	5.8
Sands China Ltd	Consumer services	3.8
Chow Tai Fook Jewellery Group Ltd	Retailing	3.7
Colour Life Services Group Co Ltd	Real estate	3.7
Kweichow Moutai Co Ltd	Food, beverage & tobacco	3.6
ASM Pacific Technology Ltd	Semiconductors & semiconductor equipment	3.3
Galaxy Entertainment Group Ltd	Consumer services	3.2
Techtronic Industries Co Ltd	Consumer durables & apparel	3.0

These stocks constitute 45% of the Fund.

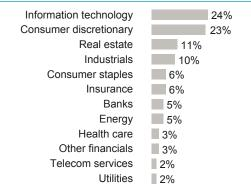
Portfolio characteristics

As at 31 Jul 2018	2018 ⁹
Price/earnings ratio	14.4 times
Price/book ratio	2.0 times
Portfolio yield	2.7%

Geographical exposure by listing 10



Sector exposure 8, 10



Fund facts

Manager: Value Partners Limited

Base currency: HKD

HSBC Trustee (Cayman) Limited Administrator:

Custodian: HSBC Institutional Trust Services (Asia) Limited Class N - 8 Apr 2002 (Closed) Launch date:

> Class A - 27 Mar 2007 Class A2 QDis - 22 Jul 2013

Class A AUD / CAD / NZD / USD - 26 May 2014

Dividend policy 4: Class A2 QDis - aim at quarterly distribution, subject to Manager's discretion

Non-Redeemable Class N shares are closed for subscription from 26 Mar 2007; existing and new investors may subscribe for Class A or A2 QDis

Fee structure (Class A and Class A2 QDis)

•	
Minimum subscription	HKD80,000 or equivalent 12
Minimum subsequent subscription	HKD40,000 or equivalent 12
Subscription fee	Up to 5%
Management fee	1.5% p.a.
Performance fee 13	15% of profit (High-on-high principle)
Redemption fee	Nil
Dealing day	Daily

Senior investment staff

Chairman & Co-Chief Investment Officer: Cheah Cheng Hye Deputy Chairman & Co-Chief Investment Officer: Louis So

Deputy Chief Investment Officer: Renee Hung Senior Investment Director: Norman Ho, CFA

Investment Directors: Chung Man Wing; Kenny Tjan, CFA;

Michelle Yu, CFA; Yu Xiao Bo

Senior Fund Managers: Anthony Chan, CFA; Kelly Chung, CFA; Doris Ho; Glenda <u>Hsia;</u> Philip <u>Li</u>, cfa; <u>Luo</u> Jing, cfa; Kai <u>Mak;</u> <u>Yu</u> Chen Jun

Recent fund award



Lipper Fund Awards 2014 (Hong Kong) Best Greater China Equity Fund (5 Years) 14 ~ Lipper

Source: HSBC Institutional Trust Services (Asia) Limited and Bloomberg, data as at the last valuation date of the month as stated above, unless stated otherwise. Performance is calculated on NAV to NAV in base currency with dividend reinvested and net of fees. All indices are for reference only.

NAV to NAV in base currency with dividend reinvested and net of fees. All indices are for reference only.

1. © 2018 Morningstar, Inc. All Rights Reserved. 2. Hang Seng Index refers to Hang Seng Index (Price Return) up to 31 Dec 2004, thereafter it is the Hang Seng Index (Total Return). An Inc. All Rights Reserved. 2. Hang Seng Index (Price Return) does not take into account reinvestment of dividends. 3. MSCI China Index (Total Net Return) since fund inception to present which takes into account of dividend reinvestment after deduction of withholding tax. 4. The Manager currently intends to make quarterly dividend distribution in respect of the A2 QDis Class; actual dividend payout will be subject to the Manager's discretion. 5. The receiving bank may charge a fee for incoming payments. Such fees will reduce the actual amount of dividends received by the investor. 6. Annualized yield of QDis Class is calculated as follows: (Latest dividend amount /NAV as of ex-dividend date) x. 4. Investors should note that yield figures are estimated and for reference only and do not represent the performance of the Fund, and that there is no guarantee as to the actual frequency and/or amount of dividend payments. 7. Each hedged share class will hedge the Fund's base currency back to its currency of denomination on a best efforts basis. However, the volatility of the hedged classes measured in the Fund's base currency may be higher than that of the equivalent class denominated in the Fund's base currency. The AUD/CAD/NZD Hedged Classes are not recommended for investors whose base currency because the period payments are delivered to calculate the forecast P/E ratio not explained in the manager's internal estimates may differ significantly from S&P Capital IQ and Bloomberg. Harmonic mean methodology is applied to calculate the forecast P/E ratio. Note that the manager's internal estimates may differ significantly from S&P Capital IQ and Bloomberg estimates. 10. Exposure refers to net exposure (long exposure minus short exposure

Investors should note investment involves risk. The price of shares may go down as well as up and past performance is not indicative of future results. Investors should read the explanatory memorandum for details and risk factors in particular those associated with investment in emerging markets. Information in this report has been obtained from sources believed to be reliable but Value Partners Limited does not guarantee the accuracy or completeness of the information provided by third parties. Investors should seek advice from a financial adviser before making any investment. In the event that you choose not to do so, you should consider whether the investment selected is suitable for you.

For Singapore investors: The Fund is registered as a restricted foreign scheme in Singapore and will only be distributed to (i) institutional investors and (ii) accredited investors and certain other persons in Singapore in accordance with section 304 and 305 of the Securities and Futures Act. Value Partners Asset Management Singapore Pte Ltd, Singapore Company Registration No. 200808225G